

BRITISH COLUMBIA CENTRE for EXCELLENCE in HIV/AIDS

# B.C. HIV/AIDS Drug Treatment Program

Monthly Report

February 2022



© 2022 BC Centre for Excellence in HIV/AIDS

DISCLAIMER: This document is published by the British Columbia Centre for Excellence in HIV/AIDS (BC-CfE) as an overview of the activities of the BC-CfE's Drug Treatment Program. All information is generated from a live database maintained by the BC-CfE that houses data for clinical and virological outcome studies of patients receiving antiretroviral therapy.

This database is updated on a regular basis. Figures and tables provided in this Monthly Report represent the best estimates available at the time this document was generated.

Please be advised that information provided in this document is provided in good faith and is derived from sources believed to be accurate and up-to-date at the report's date of publication. The BC Centre for Excellence in HIV/AIDS nevertheless reserves the right to update this information at any time.

Information provided here at this time, is being provided freely, and no kind of agreement or contract is created between you and the authors. The authors cannot be responsible for any violations should you reproduce or republish the information contained herein.

Please note that the figures and graphs in this document are best viewed in colour.

BC Centre for Excellence in HIV/AIDS Drug Treatment Program

St. Paul's Hospital 687 - 1081 Burrard Street Vancouver, BC V6Z 1Y6

Tel: 604.806.8515 Fax: 604.806.9044

Physician Drug Hotline: 1.800.665.7677 St. Paul's Hospital Pharmacy Hotline: 1.888.511.6222 Website: www.bccfe.ca Email: info@bccfe.ca

Funding for the BC Centre for Excellence in HIV/AIDS is provided through Pharmacare and the Provincial Health Services Authority (PHSA)



BRITISH COLUMBIA CENTRE for EXCELLENCE in HIV/AIDS







## **EXECUTIVE SUMMARY**

A key component of the BC Centre for Excellence in HIV/AIDS' (BC-CfE) mandate is to monitor the impact of HIV/AIDS in British Columbia. The BC-CfE provides essential information to local health authorities, treating physicians, and the community at large on an ongoing basis. The HIV/AIDS Drug Treatment Program (DTP) Update is one example of the BC-CfE's commitment to HIV-infected persons throughout the Province of British Columbia.

The DTP distributes anti-HIV drugs at no cost to eligible British Columbians. The DTP Update provides an important overview of available anti-HIV drugs, common drug combinations and distribution of active DTP participants throughout the province.

DTP participants are typically followed at three-monthly intervals at which time routine blood sampling is performed. Information from all recipients is entered into a database, providing data for clinical and virological outcome studies of patients receiving antiretroviral therapy. These studies form the basis of ongoing revisions to the BC-CfE's treatment guidelines.



BRITISH COLUMBIA CENTRE for EXCELLENCE in HIV/AIDS







## TABLE OF CONTENTS

### 1. List of Figures

- 1.1 Distribution of males and females on antiretroviral therapy in British Columbia by Health Authority
- 1.2 Distribution of Participants in HIV/AIDS Drug Treatment Program by Regimen Category
- 1.3 Percent Distribution of Participants in HIV/AIDS Drug Treatment Program by Regimen Category
- 1.4 BC-CfE Enrolment: Net Number of New Antiretroviral Participants
- 1.5 BC-CfE Enrolment: New Antiretroviral Participants
- 1.6 Percent Distribution of Active Participants by CD4 Count
- 1.7 Percent Distribution of Inactive Participants by CD4 Count
- 1.8 Active and Inactive Participants
- 1.9 Percent Distribution of Participants on ARV Therapy by Number of Drugs
- 1.10 Distribution of Participants on Nucleoside/Nucleotide Analogues by Ingredient
- 1.11 Distribution of Participants on Nucleoside/Nucleotide Analogues at the time of first start of ARV Therapy by Ingredient
- 1.12 Distribution of Participants on Protease Inhibitor by Ingredient
- 1.13 Distribution of Participants on Protease Inhibitor at the time of first start of ARV Therapy by Ingredient
- 1.14 Distribution of Participants on Non-Nucleosides by Ingredient
- 1.15 Distribution of Participants on Non-Nucleosides at the time of first start of ARV Therapy by Ingredient
- 1.16 Distribution of Participants on Entry/Integrase Inhibitors by Ingredient
- 1.17 Distribution of Participants on Entry/Integrase Inhibitors at the time of first start of ARV Therapy by Ingredient
- 1.18 Baseline CD4 for Antiretroviral First Starts
- 1.19 DTP Participants with PVL Measurement within previous five years, and never on ART
- 1.20 Cumulative Resistance Testing Results by Resistance Category
- 1.21 Percent of Participants ever on ARV Resistance Testing Results by Resistance Category

### 2. List of Tables

- 2.1 Duration of ARV treatment in the Province of BC, 1987-2022 (for HIV+ persons currently on treatment)
- 2.2 Median Viral Load and CD4 for Active patients in Drug Treatment Program
- 2.3 Median Viral Load and CD4 for Inactive patients in Drug Treatment Program
- 2.4 BC-CfE Enrolment
- 2.5 Percent Distribution of Participants on ARV Therapy by Number of Drugs
- 2.6 Number of Participants on Nucleoside/Nucleotide Analogues by Ingredient
- 2.7 Number of Participants on Protease Inhibitor by Ingredient
- 2.8 Number of Participants on Non-Nucleosides by Ingredient
- 2.9 Number of Participants on Entry/Integrase Inhibitors by Ingredient
- 2.10 Distribution of Participants in HIV/AIDS Drug Treatment Program by Regimen Category
- 2.11 Baseline CD4 for Antiretroviral First Starts
- 2.12 DTP Participants with PVL Measurement within previous five years, and never on ART



BRITISH COLUMBIA CENTRE for EXCELLENCE in HIV/AIDS





## Table of Contents, cont'd...

### 3. Health Authority Maps

- 3.1 Distribution of HIV/AIDS Drug Treatment Program Active Participants
- 3.2 Interior Health Authority & Kelowna
- 3.3 Fraser Health Authority & Surrey
- 3.4 Vancouver Coastal Health Authority & Vancouver
- 3.5 Vancouver Island Health Authority & Victoria
- 3.6 Northern Health Authority & Prince George

## 4. Health Authority Tables

#### INTERIOR HEALTH

- 4.1 Distribution of Participants in BC-CfE Registries by Age and Sex at birth
- 4.2 Distribution of Participants in BC-CfE Registries by Treatment Duration
- 4.3 Distribution of ARV Prescribers in BC-CfE Registries

#### FRASER HEALTH

- 4.4 Distribution of Participants in BC-CfE Registries by Age and Sex at birth
- 4.5 Distribution of Participants in BC-CfE Registries by Treatment Duration
- 4.6 Distribution of ARV Prescribers in BC-CfE Registries

#### VANCOUVER COASTAL

- 4.7 Distribution of Participants in BC-CfE Registries by Age and Sex at birth
- 4.8 Distribution of Participants in BC-CfE Registries by Treatment Duration
- 4.9 Distribution of ARV Prescribers in BC-CfE Registries

#### VANCOUVER ISLAND

- 4.10 Distribution of Participants in BC-CfE Registries by Age and Sex at birth
- 4.11 Distribution of Participants in BC-CfE Registries by Treatment Duration
- 4.12 Distribution of ARV Prescribers in BC-CfE Registries

#### NORTHERN HEALTH

- 4.13 Distribution of Participants in BC-CfE Registries by Age and Sex at birth
- 4.14 Distribution of Participants in BC-CfE Registries by Treatment Duration
- 4.15 Distribution of ARV Prescribers in BC-CfE Registries

#### ABORIGINAL

4.16 Distribution of Indigenous Participants in BC-CfE Registries by Health Service Delivery Area and Sex at birth

## 5. Appendix

5.1 Drug Names and Definitions





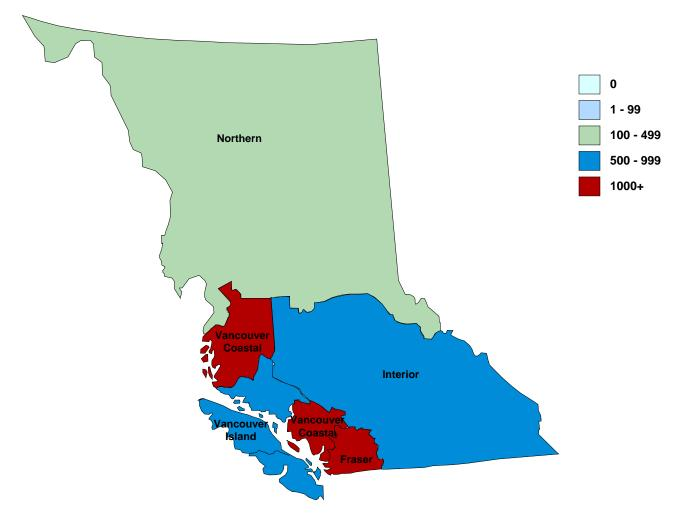




## 1.1 Distribution of males and females on antiretroviral therapy in British Columbia by Health Authority

February 2022

N = 7393



Health Authority	Male	Female	All	
FRASER	1452	444	1896	
INTERIOR	434	108	542	
NORTHERN	132	79	211	
VANCOUVER COASTAL	3295	449	3744	
VANCOUVER ISLAND	792	163	955	
	6105	1243	7348	
		Unknown/not stated:	45	
		Total:	7393	

#### Definitions:

On antiretroviral therapy defined as being on treatment in the current month Unknown/not stated defined as being on treatment in the current month, and city of residence unknown Male & Female refer to Sex at birth

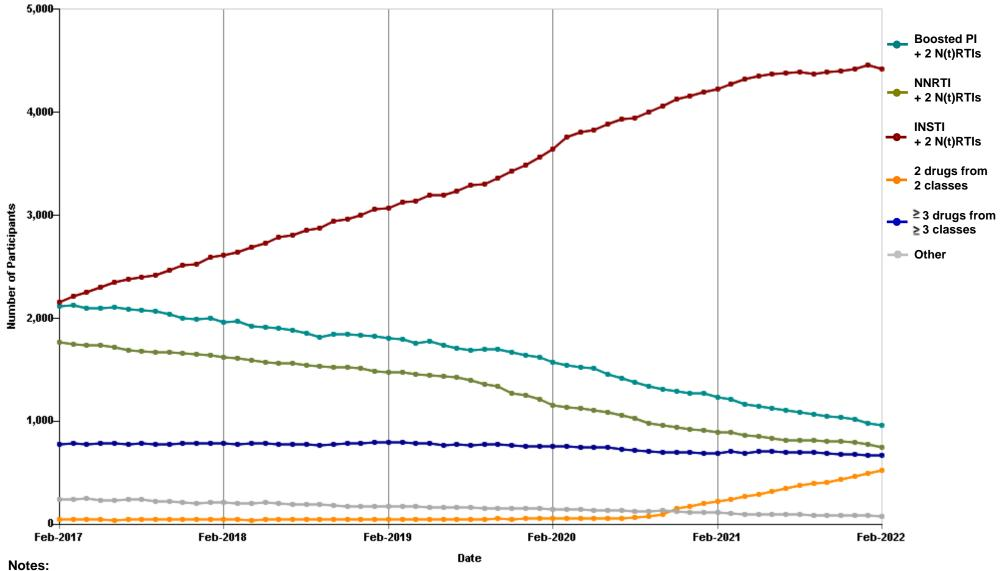


BRITISH COLUMBIA CENTRE for EXCELLENCE in HIV/AIDS





Monthly Report



1.2 Distribution of Participants in HIV/AIDS Drug Treatment Program by Regimen Category (February 2017 - February 2022)

Regimen categories may contain a small number of participants with undetermined regimen, due to medication change(s) within the month

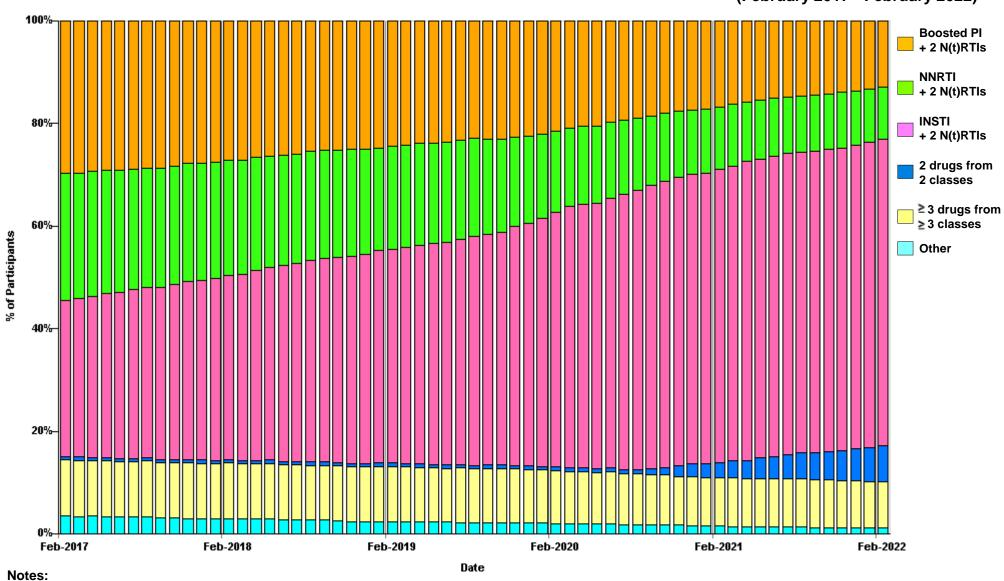


BRITISH COLUMBIA CENTRE for EXCELLENCE in HIV/AIDS



BRITISH BRITISH COLUMBIA Ministry of Health

Monthly Report



1.3 Percent Distribution of Participants in HIV/AIDS Drug Treatment Program by Regimen Category (February 2017 - February 2022)

Regimen categories may contain a small number of participants with undetermined regimen, due to medication change(s) within the month



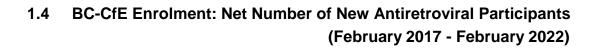
BRITISH COLUMBIA CENTRE for EXCELLENCE in HIV/AIDS

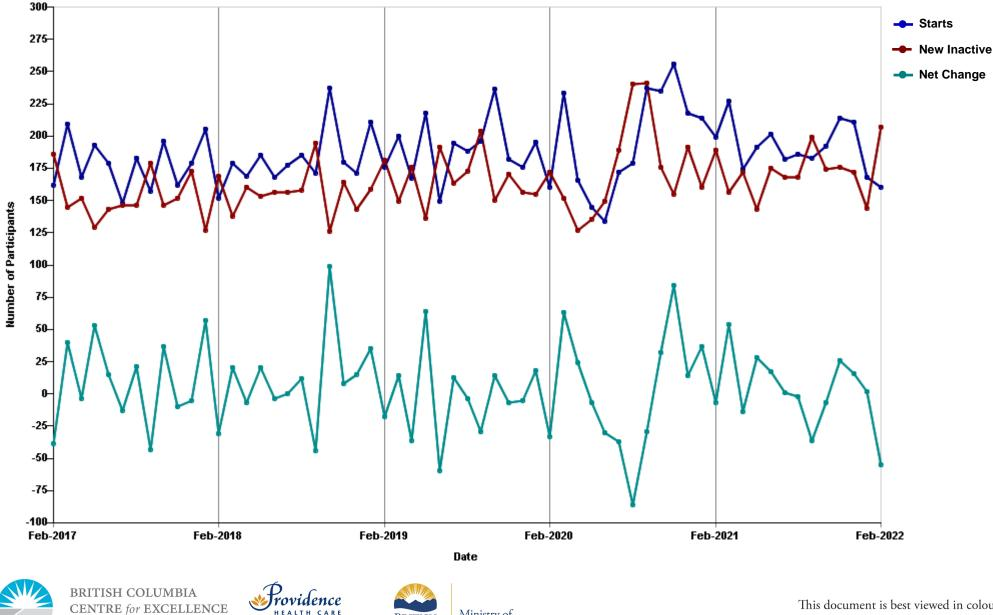




Monthly Report

in HIV/AIDS





Ministry of Health

BRITISH

COLUMBIA

ALTH CARE

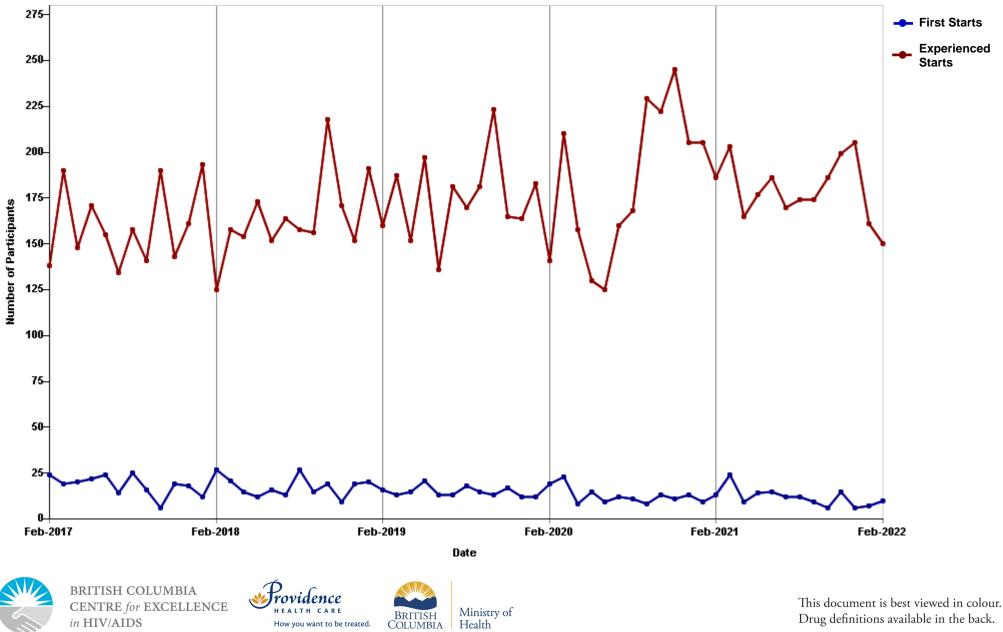
How you want to be treated.

Monthly Report

in HIV/AIDS

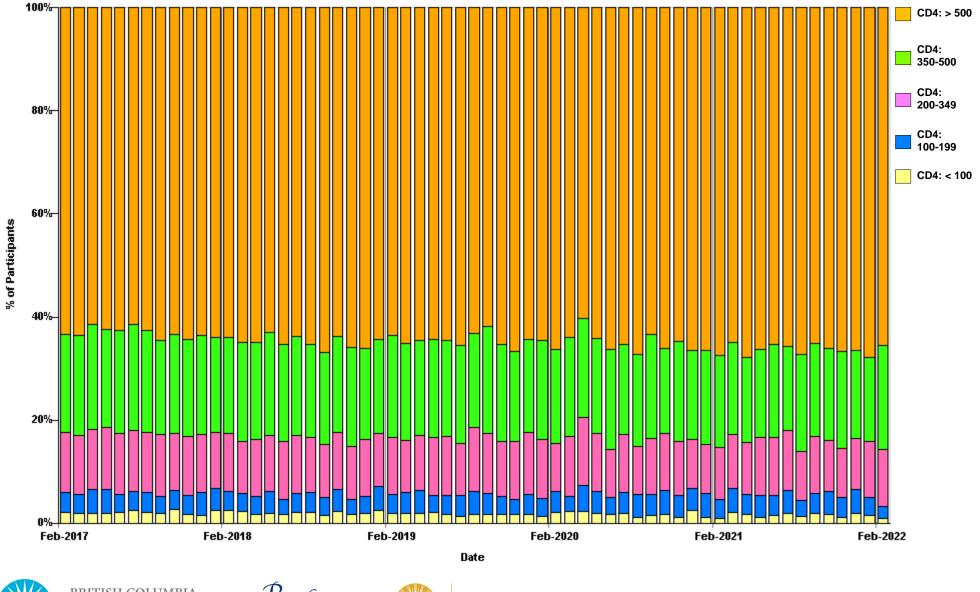
How you want to be treated.

1.5 **BC-CfE Enrolment: New Antiretroviral Participants** (February 2017 - February 2022)



Monthly Report





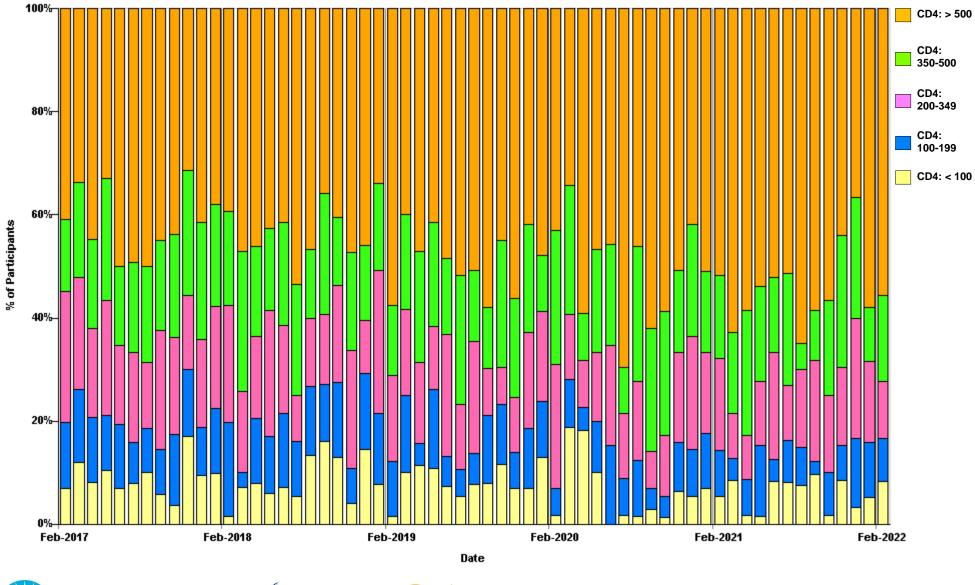


BRITISH COLUMBIA CENTRE for EXCELLENCE in HIV/AIDS





Monthly Report



Ministry of Health

## 1.7 Percent Distribution of Inactive Participants by CD4 Count (February 2017 - February 2022)

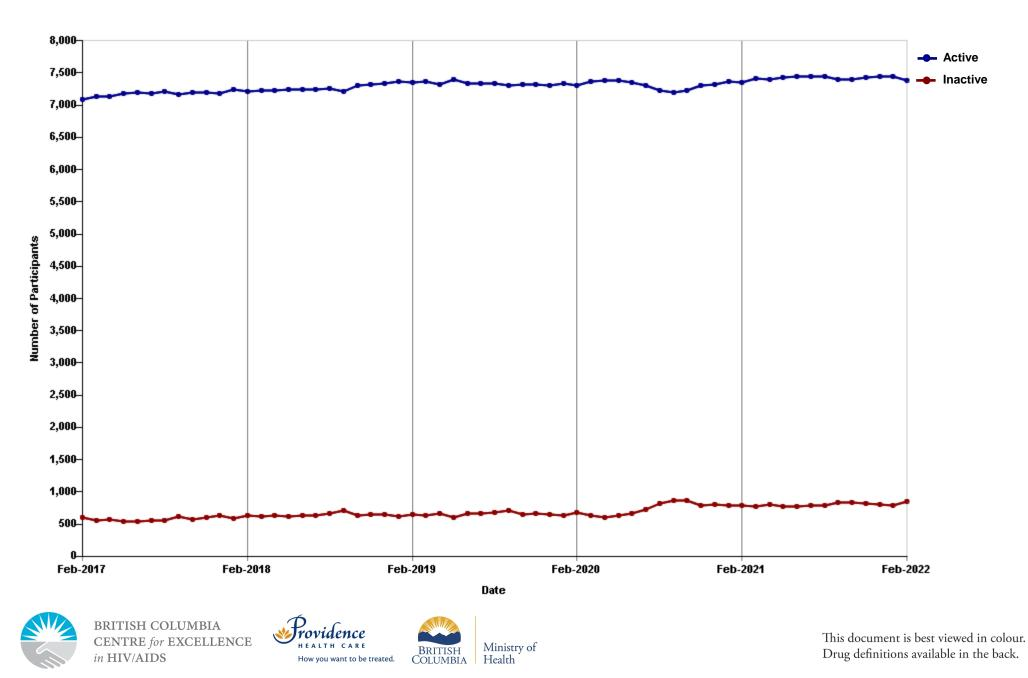
BRITISH COLUMBIA CENTRE for EXCELLENCE in HIV/AIDS

E Foridence HEALTH CARE How you want to be treated.



Monthly Report

1.8 Active and Inactive Participants (February 2017 - February 2022)



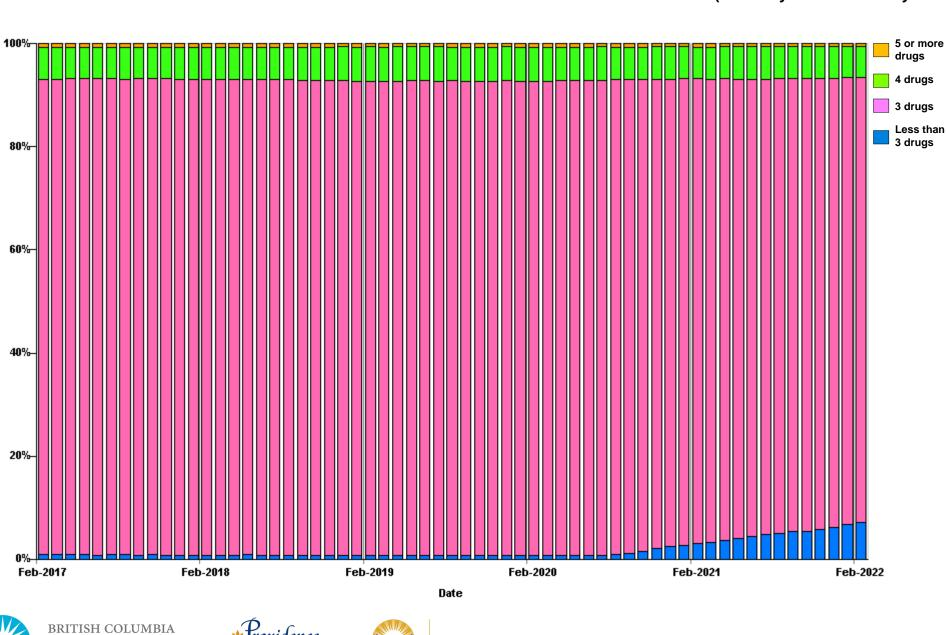


Monthly Report

**CENTRE** for **EXCELLENCE** 

in HIV/AIDS

% of Participants



Ministry of Health

BRITISH COLUMBIA

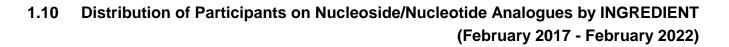
rovidence

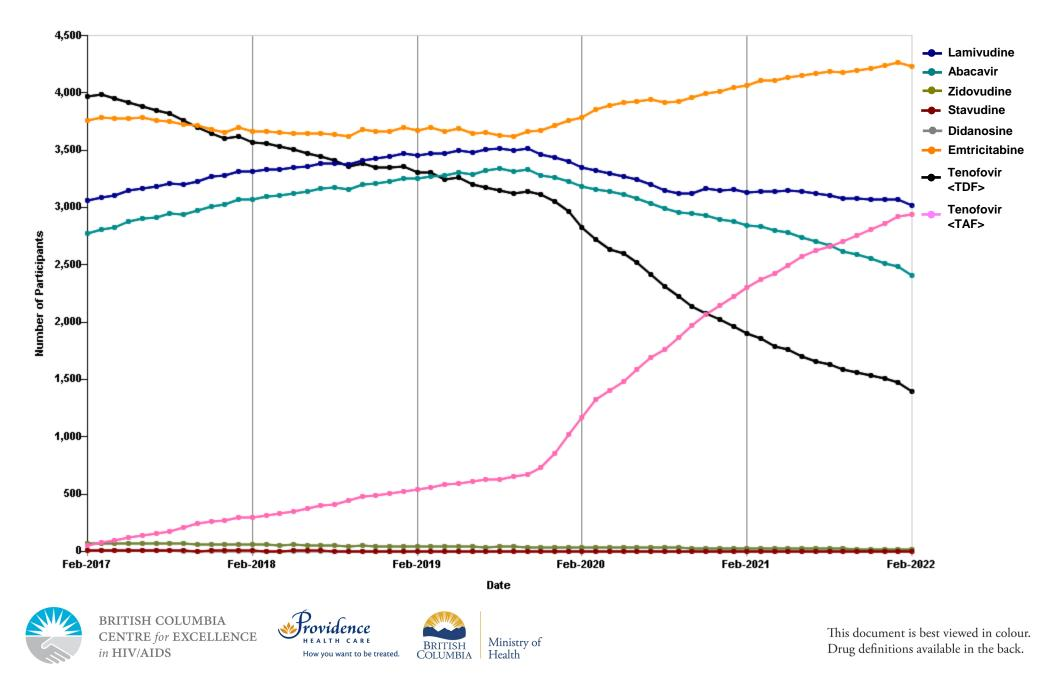
HEALTH CARE

How you want to be treated.

Percent Distribution of Participants on ARV Therapy by Number of Drugs 1.9 (February 2017 - February 2022)

Monthly Report



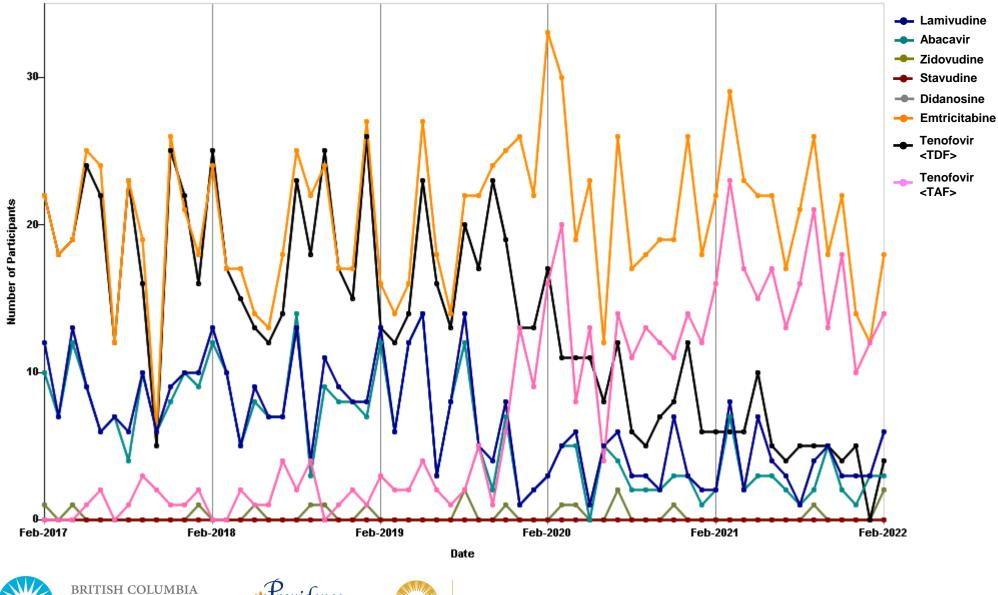




Monthly Report

## 1.11 Distribution of Participants on Nucleoside/Nucleotide Analogues at the time of first start of ARV Therapy by INGREDIENT

(February 2017 - February 2022)





CENTRE for EXCELLENCE in HIV/AIDS

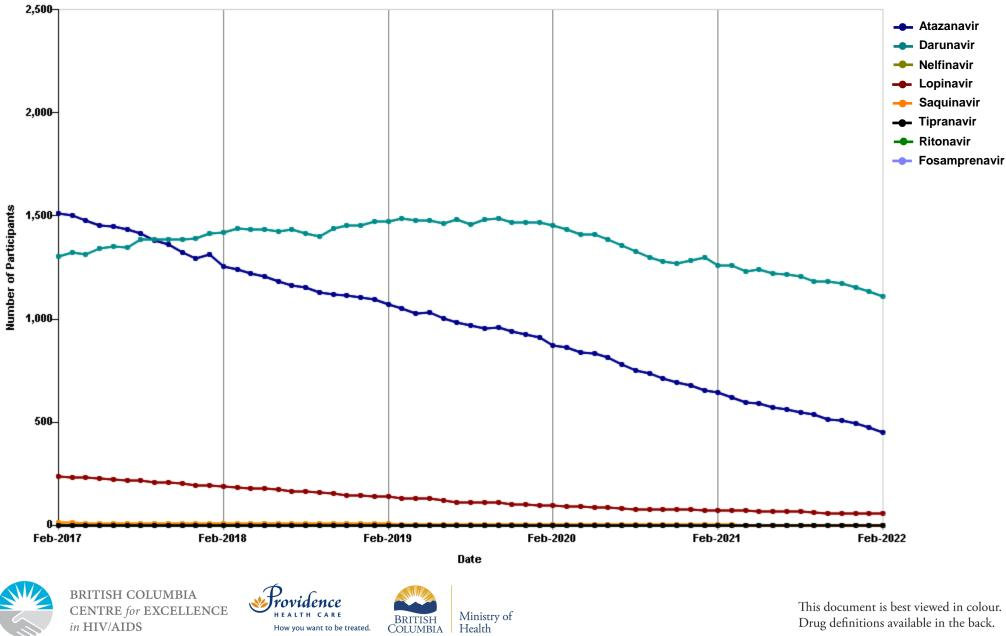




Monthly Report

in HIV/AIDS





COLUMBIA

How you want to be treated.

Monthly Report

in HIV/AIDS

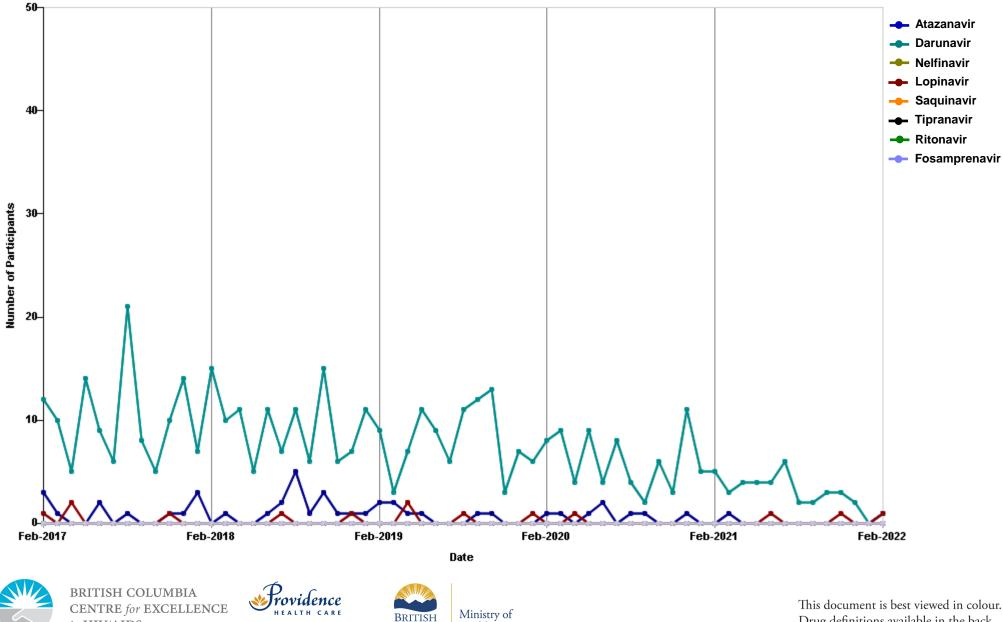
How you want to be treated.

COLUMBIA

Health

#### 1.13 **Distribution of Participants on Protease Inhibitor** at the time of first start of ARV Therapy by INGREDIENT

(February 2017 - February 2022)



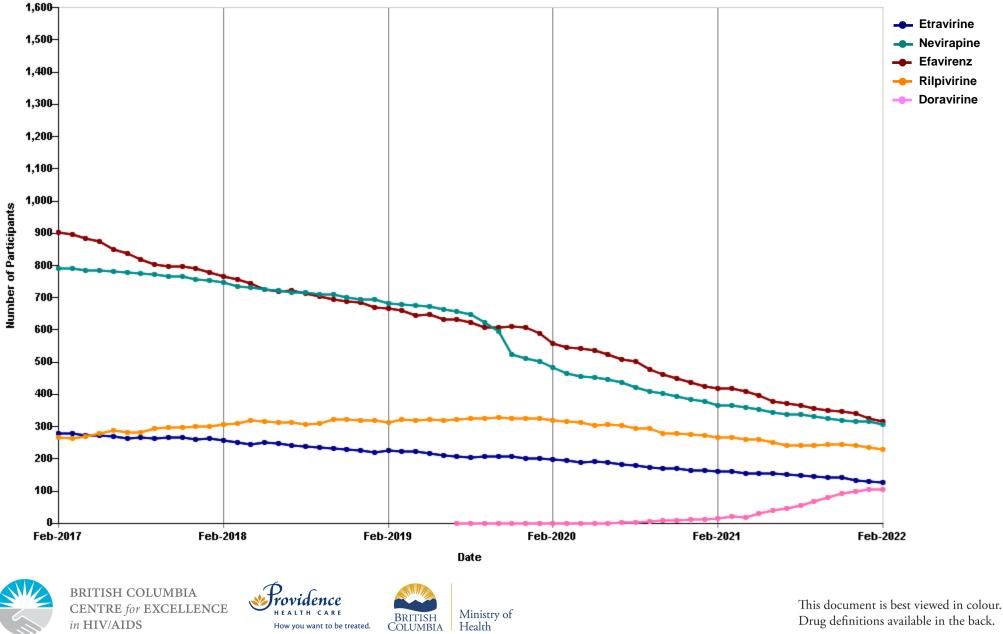
## Monthly Report

in HIV/AIDS

How you want to be treated.

COLUMBIA







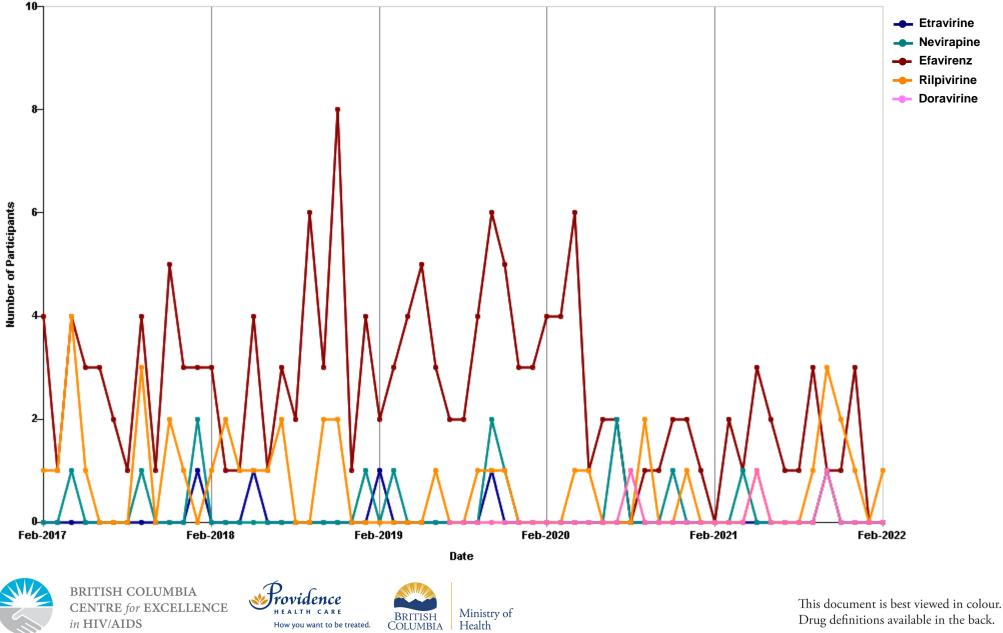
Monthly Report

in HIV/AIDS

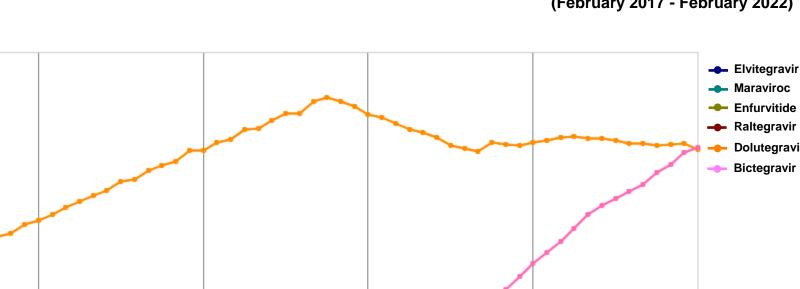
How you want to be treated.

#### 1.15 **Distribution of Participants on Non-Nucleosides** at the time of first start of ARV Therapy by INGREDIENT

(February 2017 - February 2022)



Monthly Report

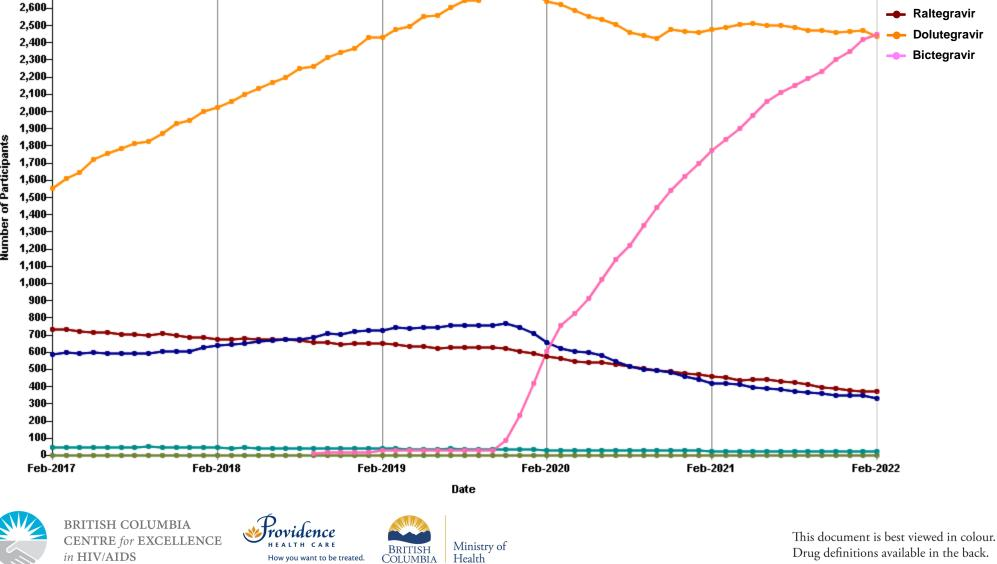


1.16 Distribution of Participants on Entry/Integrase Inhibitors by INGREDIENT (February 2017 - February 2022)

3,000-2,900-

2,800-

2,700-



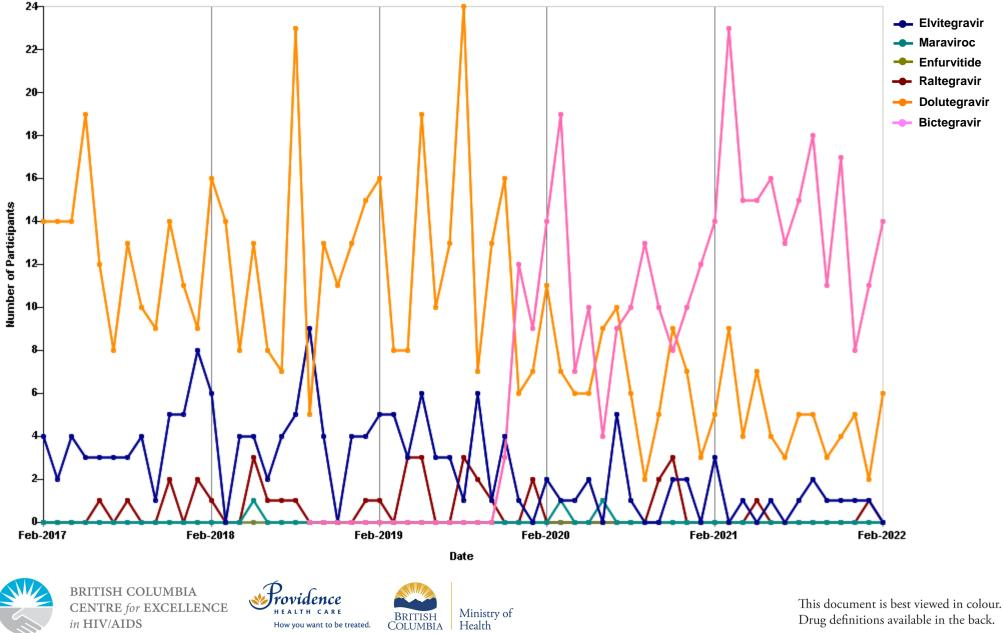
Monthly Report

in HIV/AIDS

How you want to be treated.

#### 1.17 **Distribution of Participants on Entry/Integrase Inhibitors** at the time of first ARV Therapy by INGREDIENT

(February 2017 - February 2022)



Monthly Report

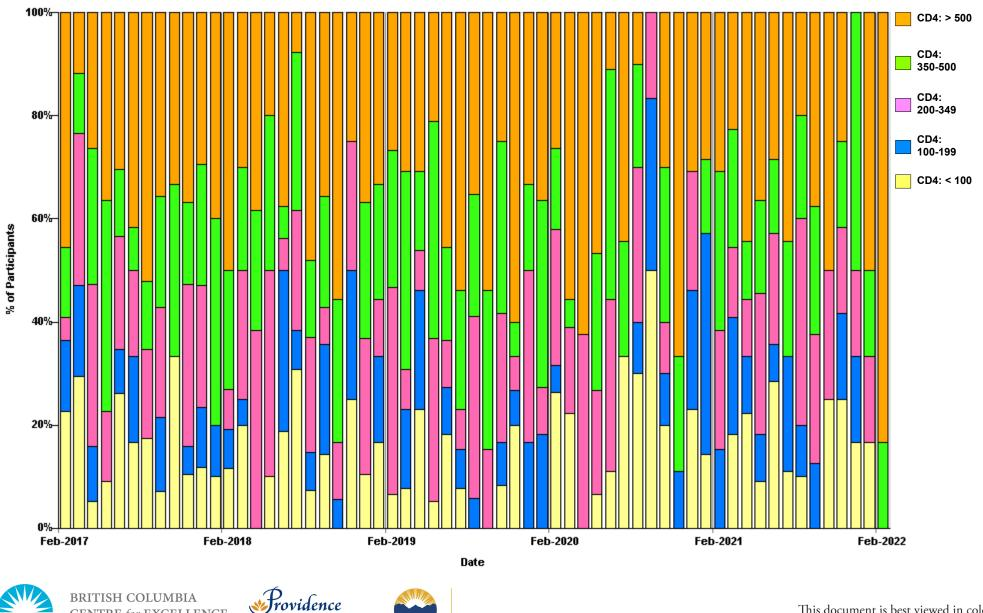
**CENTRE** for **EXCELLENCE** 

in HIV/AIDS

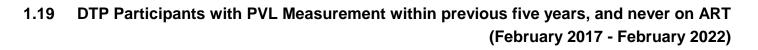
HEALTH CARE

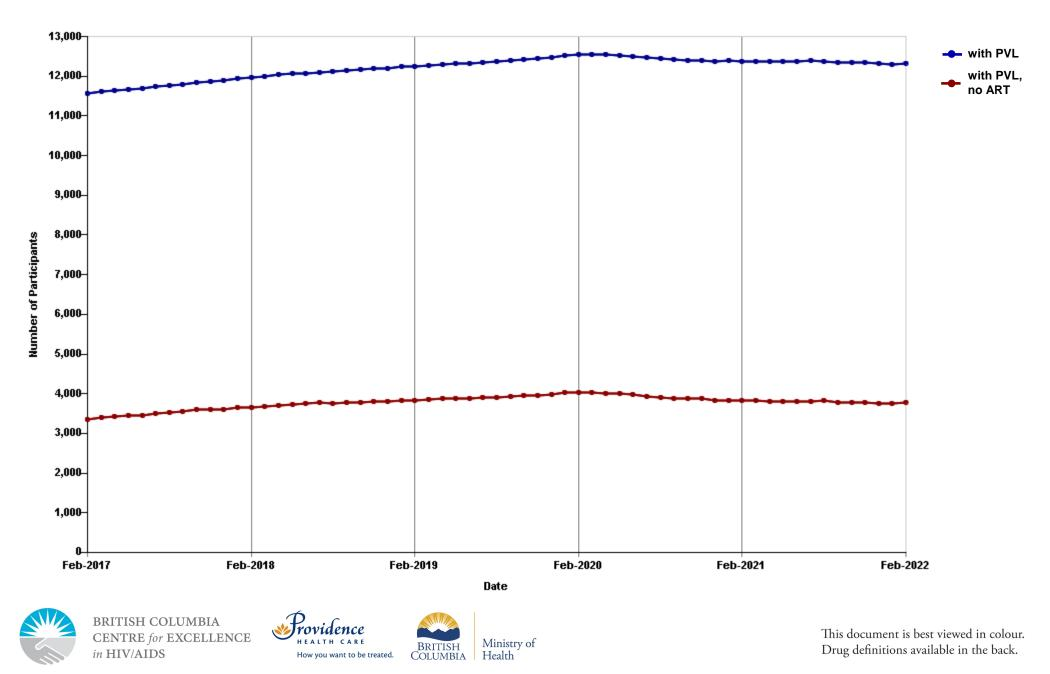
How you want to be treated.

## 1.18 Baseline CD4 for Antiretroviral First Starts (February 2017 - February 2022)



Monthly Report

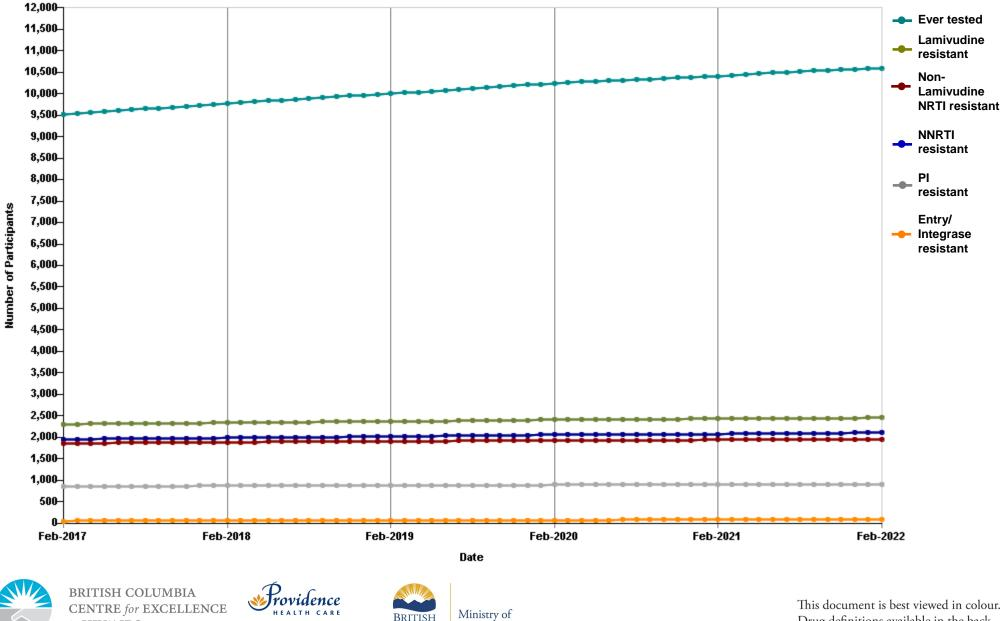




Monthly Report

in HIV/AIDS

How you want to be treated.



Health

COLUMBIA

1.20 **Cumulative Resistance Testing Results by Resistance Category** (February 2017 - February 2022)

Monthly Report

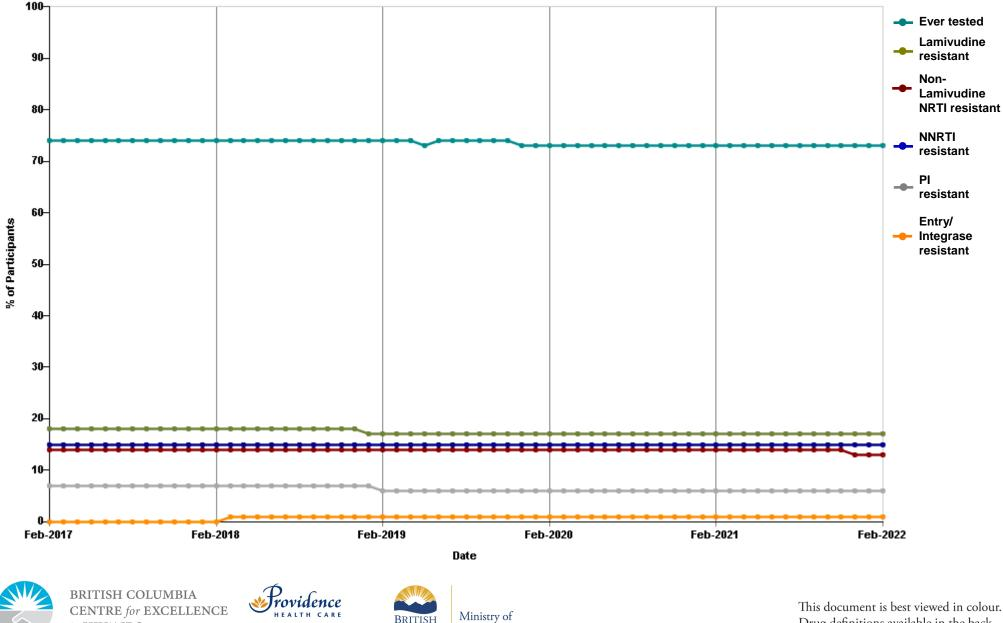
in HIV/AIDS

How you want to be treated.

COLUMBIA

Health







## 2.1 Duration of ARV treatment in the Province of BC, 1987-2022 (for HIV+ persons currently on treatment)

Start Year	Duration (years) Median	Male	Female	All	Curr (n)	ent CD4 Median		nt PVL Median	Current ARV Median
1987	30	4	0	4	1	880	4	<40	4
1988	31	5	0	5	3	660	5	<40	3
1989	29	50	1	51	23	510	44	<40	3
1990	27	55	1	56	31	550	51	<40	3
1991	28	34	3	37	17	660	33	<40	3
1992	27	55	5	60	26	585	56	<40	3
1993	26	125	14	139	81	510	128	<40	3
1994	25	74	12	86	51	520	76	<40	3
1995	25	122	19	141	91	550	132	<40	3
1996	23	315	47	362	219	550	334	<40	3
1997	21	265	32	297	182	645	264	<40	3
1998	20	189	41	230	137	590	203	<40	3
1999	20	151	38	189	118	565	174	<40	3
2000	21	113	28	141	89	620	129	<40	3
2001	20	110	26	136	79	590	121	<40	3
2002	19	121	26	147	103	580	137	<40	3
2003	18	136	27	163	93	620	150	<40	3
2004	17	149	35	184	126	605	167	<40	3
2005	16	178	42	220	143	650	197	<40	3
2006	15	165	41	206	128	630	184	<40	3
2007	14	229	47	276	175	630	241	<40	3
2008	13	278	61	339	229	670	305	<40	3
2009	12	298	64	362	234	665	328	<40	3
2010	11	262	67	329	220	668	291	<40	3
2011	10	314	70	384	241	720	342	<40	3
2012	9	262	62	324	196	700	282	<40	3
2013	9	246	62	308	200	700	273	<40	3
2014	8	266	47	313	192	700	283	<40	3
2015	7	260	42	302	189	720	265	<40	3
2016	6	260	52	312	185	650	271	<40	3
2017	5	216	33	249	163	650	226	<40	3
2018	4	179	56	235	155	720	214	<40	3

#### **Definitions:**

On treatment defined as being on ARV therapy in the specified month and not reported deceased **Duration** defined as cumulative years on ARV therapy, excluding periods of treatment interruption **Current CD4 and PVL tests** defined as tests done in the last 6 months (most recent) **Current ARV** defined as number of ARV drugs in the current regimen



BRITISH COLUMBIA CENTRE for EXCELLENCE in HIV/AIDS







## 2.1 Duration of ARV treatment in the Province of BC, 1987-2022 (for HIV+ persons currently on treatment)

Start Year	Duration (years) Median	Male	Female	All	Curr (n)	rent CD4 Median	Cur (n)	rent PVL Median	Current ARV Median
2019	3	226	39	265	180	665	238	<40	3
2020	2	185	53	238	169	720	217	<40	3
2021	1	212	42	254	183	570	233	<40	3
2022	0	29	10	39	28	630	36	<40	3
Total:		6138	1245	7383					

#### **Definitions:**

On treatment defined as being on ARV therapy in the specified month and not reported deceased **Duration** defined as cumulative years on ARV therapy, excluding periods of treatment interruption **Current CD4 and PVL tests** defined as tests done in the last 6 months (most recent) **Current ARV** defined as number of ARV drugs in the current regimen



BRITISH COLUMBIA CENTRE for EXCELLENCE in HIV/AIDS







#### 2.2 Median Viral Load and CD4 for Active patients in Drug Treatment Program

MON-YYYY	# of patients	Median # of therapy days	# of patients with PVL test	Median PVL	# of patients with CD4 test	Median CD4
JAN-2021	7384	746	1942	<40	1391	630
FEB-2021	7377	748	1787	<40	1273	630
MAR-2021	7432	743	2015	<40	1426	620
APR-2021	7417	746	1828	<40	1322	633
MAY-2021	7452	742	1868	<40	1304	630
JUN-2021	7456	738	1880	<40	1352	610
JUL-2021	7460	744	1820	<40	1343	640
AUG-2021	7465	741	1981	<40	1346	630
SEP-2021	7432	750	1763	<40	1235	630
OCT-2021	7432	755	1855	<40	1275	630
NOV-2021	7446	750	2021	<40	1340	630
DEC-2021	7465	757	1544	<40	985	630
JAN-2022	7468	756	1879	<40	1208	650
FEB-2022	7393	771	1802	<40	937	620

**Definitions:** 

Active patient defined as being on ARV treatment in the specified month

**Therapy days** defined as number of consecutive days on ARV treatment (most recent uninterrupted period) **PVL and CD4 tests** defined as tests done in the specified month









### 2.3 Median Viral Load and CD4 for Inactive patients in Drug Treatment Program

MON-YYYY	# of patients	Median # days of off therapy	# of patients with PVL test	Median PVL	# of patients with CD4 test	Median CD4
JAN-2021	783	202	73	<40	57	510
FEB-2021	786	196	69	<40	56	510
MAR-2021	770	247	89	<40	70	630
APR-2021	803	255	73	<40	58	615
MAY-2021	781	270	73	<40	65	530
JUN-2021	780	261	65	57	48	535
JUL-2021	783	269	52	102	37	530
AUG-2021	790	262	53	<40	40	645
SEP-2021	833	227	64	<40	41	610
OCT-2021	836	239	79	<40	60	540
NOV-2021	821	257	78	<40	59	450
DEC-2021	798	245	47	<40	30	385
JAN-2022	791	272	54	<40	38	555
FEB-2022	856	241	73	<40	36	570

#### **Definitions:**

**Inactive patient** defined as not deceased, not being on ARV treatment in the specified month (but previously treated with ARVs), and had contact with program in past 5 years

Days off therapy defined as number of days elapsed since last ARV treatment

PVL and CD4 tests defined as tests done in the specified month







Monthly Report

MON-YYYY	Currently on ARV Therapy	Currently off ARV Therapy	Deceased	First Starts	Experienced Starts	New Inactive	Net Change	Cumulative Patients
JAN-2021	7360	783	14	9	205	160	37	14211
FEB-2021	7353	786	15	13	186	189	-7	14235
MAR-2021	7407	770	15	24	203	156	54	14272
APR-2021	7393	803	13	9	165	172	-14	14297
MAY-2021	7421	781	14	14	177	143	28	14326
JUN-2021	7438	780	7	15	186	175	17	14352
JUL-2021	7439	783	9	12	170	168	1	14372
AUG-2021	7437	790	16	12	174	168	-2	14394
SEP-2021	7401	833	14	9	174	199	-36	14424
OCT-2021	7394	836	17	6	186	174	-7	14447
NOV-2021	7420	821	11	15	199	176	26	14473
DEC-2021	7436	798	22	6	205	172	16	14491
JAN-2022	7438	791	19	7	161	144	2	14506
FEB-2022	7383	856	8	10	150	207	-55	14530

#### 2.4 BC-CfE Enrolment

#### **Definitions:**

Currently on ARV Therapy defined as being on ARV treatment in the specified month, and not deceased/moved out of BC

Currently off ARV Therapy defined as not being on ARV treatment in the specified month, not deceased/moved out of BC, but on ARVs in the past

Deceased defined as deceased in the specified month, and being on ARV treatment in the previous month

First Starts defined as starting ARV treatment in the specified month for the first time (ARV naive)

Experienced Starts defined as starting ARV treatment in the specified month, but previously being treated with ARVs

New Inactive defined as not being on ARV treatment in the specified month, not deceased/moved out of BC, but on ARV treatment in the previous month, and had contact with the program in the past 5 years

Net Change is defined as difference between ARV starts (First and Experienced) and ARV stops (Deceased/Moved out of BC and New Inactive)



BRITISH COLUMBIA CENTRE for EXCELLENCE in HIV/AIDS





Monthly Report

## 2.5 Percent Distribution of Participants on ARV Therapy by Number of Drugs

MON-YYYY	Less than 3 Drugs	3 Drugs	4 Drugs	5 or more Drugs	All ARV	Less than 3 Drugs%	3 Drugs%	4 Drugs%	5 or more Drugs%	Total%
JAN-2021	205	6681	452	46	7384	2.78%	90.48%	6.12%	0.62%	100.00%
FEB-2021	226	6652	448	51	7377	3.06%	90.17%	6.07%	0.69%	100.00%
MAR-2021	249	6669	463	51	7432	3.35%	89.73%	6.23%	0.69%	100.00%
APR-2021	275	6644	454	44	7417	3.71%	89.58%	6.12%	0.59%	100.00%
MAY-2021	299	6640	465	48	7452	4.01%	89.10%	6.24%	0.64%	100.00%
JUN-2021	326	6613	471	46	7456	4.37%	88.69%	6.32%	0.62%	100.00%
JUL-2021	354	6590	470	46	7460	4.75%	88.34%	6.30%	0.62%	100.00%
AUG-2021	381	6571	471	42	7465	5.10%	88.02%	6.31%	0.56%	100.00%
SEP-2021	398	6525	462	47	7432	5.36%	87.80%	6.22%	0.63%	100.00%
OCT-2021	409	6517	460	46	7432	5.50%	87.69%	6.19%	0.62%	100.00%
NOV-2021	438	6508	457	43	7446	5.88%	87.40%	6.14%	0.58%	100.00%
DEC-2021	468	6495	457	45	7465	6.27%	87.01%	6.12%	0.60%	100.00%
JAN-2022	500	6471	455	42	7468	6.70%	86.65%	6.09%	0.56%	100.00%
FEB-2022	525	6377	446	45	7393	7.10%	86.26%	6.03%	0.61%	100.00%

#### **Definitions:**

Number of Drugs is calculated as number of individual drugs in ARV Therapy (excluding low dose ritonavir used for boosting a protease inhibitor)





Monthly Report

### 2.6 Number of Participants on Nucleoside/Nucleotide Analogues by INGREDIENT

[	lamiv	vudine		aba	cavir			zidov	udine		te	nofovi	r <taf< th=""><th>-&gt;</th><th>te</th><th>nofovi</th><th>r <tdf< th=""><th>-&gt;</th><th>(</th><th>emtric</th><th>itabine</th><th>;</th></tdf<></th></taf<>	->	te	nofovi	r <tdf< th=""><th>-&gt;</th><th>(</th><th>emtric</th><th>itabine</th><th>;</th></tdf<>	->	(	emtric	itabine	;
	Initial	All	Ini	tial	All		Initi	al	All		Init	tial	All		Init	tial	All		Init	ial	All	
JAN-2021	2 10%	3153 44%	5 1	5%	2880 4	40%	0	0%	28	0%	12	60%	2220	31%	6	30%	1962	27%	18	90%	4045	56%
FEB-2021	2 8%	3135 43%	2	8%	2843 3	39%	0	0%	27	0%	16	67%	2298	32%	6	25%	1899	26%	22	92%	4061	56%
MAR-2021	8 22%	3140 43%	7	19%	2832 3	39%	0	0%	24	0%	23	62%	2368	33%	6	16%	1858	26%	29	78%	4111	57%
APR-2021	2 8%	3137 43%	2	8%	2802 3	39%	0	0%	25	0%	17	68%	2422	33%	6	24%	1791	25%	23	92%	4104	57%
MAY-2021	7 24%	3150 43%	3	10%	2784 3	38%	0	0%	22	0%	15	52%	2497	34%	10	34%	1759	24%	22	76%	4131	57%
JUN-2021	4 15%	3137 43%	3	12%	2741 3	38%	0	0%	23	0%	17	65%	2574	35%	5	19%	1698	23%	22	85%	4153	57%
JUL-2021	3 15%	3126 43%	2	10%	2707 3	37%	0	0%	23	0%	13	65%	2626	36%	4	20%	1655	23%	17	85%	4166	57%
AUG-2021	1 5%	3109 43%	5 1	5%	2667 3	37%	0	0%	23	0%	16	73%	2660	36%	5	23%	1631	22%	21	95%	4182	57%
SEP-2021	4 13%	3078 42%	2	7%	2614 3	36%	1	3%	22	0%	21	70%	2707	37%	5	17%	1587	22%	26	87%	4178	57%
OCT-2021	5 22%	3082 42%	5	22%	2591 3	36%	0	0%	20	0%	13	57%	2755	38%	5	22%	1563	21%	18	78%	4196	58%
NOV-2021	3 12%	3071 42%	2	8%	2552 3	35%	0	0%	19	0%	18	72%	2812	39%	4	16%	1534	21%	22	88%	4216	58%
DEC-2021	3 18%	3069 42%	5 1	6%	2515 3	34%	0	0%	19	0%	10	59%	2861	39%	5	29%	1505	21%	14	82%	4238	58%
JAN-2022	3 20%	3067 42%	3	20%	2482 3	34%	0	0%	19	0%	12	80%	2922	40%	0	0%	1473	20%	12	80%	4263	58%
FEB-2022	6 25%	3021 42%	3	13%	2411 3	33%	2	8%	19	0%	14	58%	2942	41%	4	17%	1398	19%	18	75%	4231	58%

**Definitions:** 

Initial is defined as number of patients whose first ARV treatment with the BC-CfE DTP contains INGREDIENT;

% is calculated as ratio of "Initial" and number of patients whose first treatment is of given CLASS

All is defined as number of patients on ARV treatment which contains INGREDIENT;

% is calculated as ratio of "All" and number of patients whose treatment is of given CLASS



BRITISH COLUMBIA CENTRE for EXCELLENCE in HIV/AIDS



Monthly Report

	fc	samp	renavi	r		ataza	navir	daru	navir		lopin	avir			riton	avir			saqui	inavir			tiprar	navir	
	Initi	al	All		Init	ial	All	Initial	All	Initi	al	All		Initia	al	All		Initi	al	All		Initi	al	All	
JAN-2021	0	0%	1	0%	0	0%	655 32%	5 100%	1297 64%	0	0%	71	4%	0	0%	1	0%	0	0%	6	0%	0	0%	1	0%
FEB-2021	0	0%	1	0%	0	0%	643 33%	5 100%	1262 64%	0	0%	71	4%	0	0%	1	0%	0	0%	5	0%	0	0%	1	0%
MAR-2021	0	0%	1	0%	1	25%	621 32%	3 75%	1261 65%	0	0%	73	4%	0	0%	1	0%	0	0%	5	0%	0	0%	1	0%
APR-2021	0	0%	1	0%	0	0%	595 31%	4 100%	1230 65%	0	0%	72	4%	0	0%	1	0%	0	0%	2	0%	0	0%	1	0%
MAY-2021	0	0%	1	0%	0	0%	589 31%	4 100%	1239 65%	0	0%	69	4%	0	0%	1	0%	0	0%	1	0%	0	0%	1	0%
JUN-2021	0	0%	1	0%	0	0%	573 31%	4 80%	1221 66%	1	20%	69	4%	0	0%	1	0%	0	0%	1	0%	0	0%	1	0%
JUL-2021	0	0%	1	0%	0	0%	560 30%	6 100%	1216 66%	0	0%	68	4%	0	0%	1	0%	0	0%	0	0%	0	0%	1	0%
AUG-2021	0	0%	0	0%	0	0%	547 30%	2 100%	1205 66%	0	0%	66	4%	0	0%	2	0%	0	0%	0	0%	0	0%	1	0%
SEP-2021	0	0%	1	0%	0	0%	536 30%	2 100%	1184 66%	0	0%	61	3%	0	0%	2	0%	0	0%	0	0%	0	0%	1	0%
OCT-2021	0	0%	1	0%	0	0%	515 29%	3 100%	1183 67%	0	0%	59	3%	0	0%	1	0%	0	0%	0	0%	0	0%	1	0%
NOV-2021	0	0%	1	0%	0	0%	508 29%	3 75%	1171 68%	1	25%	58	3%	0	0%	1	0%	0	0%	0	0%	0	0%	1	0%
DEC-2021	0	0%	1	0%	0	0%	492 29%	2 100%	1152 68%	0	0%	58	3%	0	0%	1	0%	0	0%	0	0%	0	0%	1	0%
JAN-2022	0	0%	1	0%	0	0%	476 29%	0 0%	1132 68%	0	0%	60	4%	0	0%	1	0%	0	0%	0	0%	0	0%	1	0%
FEB-2022	0	0%	1	0%	1	33%	449 28%	1 33%	1110 69%	1	33%	60	4%	0	0%	1	0%	0	0%	0	0%	0	0%	1	0%

## 2.7 Number of Participants on Protease Inhibitor by INGREDIENT

**Definitions:** 

Initial is defined as number of patients whose first ARV treatment with the BC-CfE DTP contains INGREDIENT;

% is calculated as ratio of "Initial" and number of patients whose first treatment is of given CLASS

All is defined as number of patients on ARV treatment which contains INGREDIENT;

% is calculated as ratio of "All" and number of patients whose treatment is of given CLASS

Ritonavir - greater than 400 mg total daily dose



BRITISH COLUMBIA CENTRE for EXCELLENCE in HIV/AIDS



Monthly Report

		dora	virine			efav	irenz			etrav	virine			nevira	apine			rilpiv	irine	
	Init	ial	All		Init	ial	All		Init	ial	All		Init	ial	All		Init	ial	All	
JAN-2021	0	0%	11	1%	1	100%	426	34%	0	0%	164	13%	0	0%	379	30%	0	0%	272	22%
FEB-2021	0	0%	15	1%	0	0%	418	34%	0	0%	161	13%	0	0%	365	30%	0	0%	267	22%
MAR-2021	0	0%	21	2%	2	100%	419	34%	0	0%	162	13%	0	0%	365	30%	0	0%	266	22%
APR-2021	0	0%	20	2%	1	50%	409	34%	0	0%	155	13%	1	50%	359	30%	0	0%	260	22%
MAY-2021	1	20%	30	3%	3	60%	397	33%	0	0%	154	13%	0	0%	353	30%	1	20%	259	22%
JUN-2021	0	0%	41	4%	2	100%	379	32%	0	0%	155	13%	0	0%	345	30%	0	0%	251	22%
JUL-2021	0	0%	45	4%	1	100%	371	32%	0	0%	153	13%	0	0%	339	29%	0	0%	243	21%
AUG-2021	0	0%	56	5%	1	100%	366	32%	0	0%	150	13%	0	0%	337	29%	0	0%	241	21%
SEP-2021	0	0%	67	6%	3	75%	357	31%	0	0%	146	13%	0	0%	332	29%	1	25%	242	21%
OCT-2021	1	14%	81	7%	1	14%	350	31%	1	14%	142	12%	1	14%	326	29%	3	43%	244	21%
NOV-2021	0	0%	92	8%	1	33%	346	30%	0	0%	142	13%	0	0%	318	28%	2	67%	244	21%
DEC-2021	0	0%	99	9%	3	75%	340	30%	0	0%	134	12%	0	0%	317	28%	1	25%	243	21%
JAN-2022	0	0%	104	9%	0	0%	327	29%	0	0%	130	12%	0	0%	317	29%	0	0%	235	21%
FEB-2022	0	0%	106	10%	0	0%	317	29%	0	0%	127	12%	0	0%	306	28%	1	100%	228	21%

### 2.8 Number of Participants on Non-Nucleosides by INGREDIENT

**Definitions:** 

Initial is defined as number of patients whose first ARV treatment with the BC-CfE DTP contains INGREDIENT;

% is calculated as ratio of "Initial" and number of patients whose first treatment is of given CLASS

All is defined as number of patients on ARV treatment which contains INGREDIENT;

% is calculated as ratio of "All" and number of patients whose treatment is of given CLASS

Doravirine not currently available on BC-CfE Formulary



BRITISH COLUMBIA CENTRE for EXCELLENCE in HIV/AIDS





Monthly Report

		bicte	gravir			dolute	egravir			elvite	gravir			mara	viroc			ralteg	gravir	
	Initi	al	All		Init	ial	All		Init	ial	All		Initi	al	All		Initi	al	All	
JAN-2021	12	80%	1697	34%	3	20%	2461	49%	0	0%	442	9%	0	0%	27	1%	0	0%	469	9%
FEB-2021	14	64%	1774	35%	5	23%	2476	49%	3	14%	420	8%	0	0%	24	0%	0	0%	457	9%
MAR-2021	23	72%	1839	35%	9	28%	2491	48%	0	0%	418	8%	0	0%	24	0%	0	0%	454	9%
APR-2021	15	75%	1901	36%	4	20%	2504	48%	1	5%	412	8%	0	0%	22	0%	0	0%	438	8%
MAY-2021	15	65%	1979	37%	7	30%	2509	47%	0	0%	397	7%	0	0%	22	0%	1	4%	439	8%
JUN-2021	16	76%	2056	38%	4	19%	2498	47%	1	5%	387	7%	0	0%	23	0%	0	0%	440	8%
JUL-2021	13	81%	2111	39%	3	19%	2498	46%	0	0%	382	7%	0	0%	23	0%	0	0%	432	8%
AUG-2021	15	71%	2150	40%	5	24%	2488	46%	1	5%	374	7%	0	0%	23	0%	0	0%	424	8%
SEP-2021	18	72%	2192	40%	5	20%	2470	46%	2	8%	366	7%	0	0%	23	0%	0	0%	411	8%
OCT-2021	11	73%	2234	41%	3	20%	2469	45%	1	7%	363	7%	0	0%	24	0%	0	0%	398	7%
NOV-2021	17	77%	2303	42%	4	18%	2459	45%	1	5%	348	6%	0	0%	24	0%	0	0%	392	7%
DEC-2021	8	57%	2348	42%	5	36%	2464	45%	1	7%	349	6%	0	0%	24	0%	0	0%	380	7%
JAN-2022	11	73%	2421	43%	2	13%	2471	44%	1	7%	347	6%	0	0%	24	0%	1	7%	374	7%
FEB-2022	14	70%	2446	44%	6	30%	2439	44%	0	0%	332	6%	0	0%	21	0%	0	0%	370	7%

## 2.9 Number of Participants on Entry/Integrase Inhibitors by INGREDIENT

**Definitions:** 

Initial is defined as number of patients whose first ARV treatment with the BC-CfE DTP contains INGREDIENT;

% is calculated as ratio of "Initial" and number of patients whose first treatment is of given CLASS

All is defined as number of patients on ARV treatment which contains INGREDIENT;

% is calculated as ratio of "All" and number of patients whose treatment is of given CLASS



BRITISH COLUMBIA CENTRE for EXCELLENCE in HIV/AIDS



## 2.10 Distribution of Participants in HIV/AIDS Drug Treatment Program by Regimen Category

MON-YYYY		sted PI (t)RTIs %		NNRTI (t)RTIs %	+ 2 N n	INSTI (t)RTIs %	-	s from lasses %	≥ 3 drug ≥ 3 cl n	s from asses %	n	Other %
JAN-2021	1273	17.24	912	12.35	4191	56.76	202	2.74	693	9.39	113	1.53
FEB-2021	1232	16.70	894	12.12	4226	57.29	223	3.02	689	9.34	113	1.53
MAR-2021	1209	16.27	890	11.98	4274	57.51	246	3.31	707	9.51	106	1.43
APR-2021	1166	15.72	868	11.70	4319	58.23	273	3.68	690	9.30	101	1.36
MAY-2021	1146	15.38	858	11.51	4348	58.35	296	3.97	704	9.45	100	1.34
JUN-2021	1125	15.09	834	11.19	4370	58.61	324	4.35	705	9.46	98	1.31
JUL-2021	1104	14.80	820	10.99	4383	58.75	352	4.72	702	9.41	99	1.33
AUG-2021	1090	14.60	817	10.94	4384	58.73	377	5.05	700	9.38	97	1.30
SEP-2021	1070	14.40	812	10.93	4370	58.80	394	5.30	694	9.34	92	1.24
OCT-2021	1053	14.17	809	10.89	4387	59.03	406	5.46	685	9.22	92	1.24
NOV-2021	1038	13.94	804	10.80	4396	59.04	435	5.84	682	9.16	91	1.22
DEC-2021	1020	13.66	792	10.61	4417	59.17	464	6.22	682	9.14	90	1.21
JAN-2022	985	13.19	773	10.35	4455	59.65	497	6.66	672	9.00	86	1.15
FEB-2022	959	12.97	750	10.14	4414	59.71	522	7.06	668	9.04	80	1.08

#### Definitions:

n is number of participants on the specified regimen class in the specified month
 % is ratio of n and total number of participants on ART in the specified month
 Regimen categories may contain a small number of participants with undetermined regimen, due to medication change(s) within the month



BRITISH COLUMBIA CENTRE for EXCELLENCE in HIV/AIDS





### 2.11 Baseline CD4 for Antiretroviral First Starts

MON-YYYY	# of First Starts	# of Pts with CD4 < 100	# of Pts with CD4: 100-199	# of Pts with CD4: 200-349	# of Pts with CD4: 350-500	# of Pts with CD4 > 500	Median CD4
JAN-2021	9	1	3	0	1	2	170
FEB-2021	13	0	2	3	4	4	360
MAR-2021	24	4	5	3	5	5	280
APR-2021	9	2	1	1	1	4	370
MAY-2021	14	1	1	3	2	4	480
JUN-2021	15	4	1	3	2	4	289
JUL-2021	12	1	2	0	2	4	480
AUG-2021	12	1	1	4	2	2	300
SEP-2021	9	0	1	2	2	3	400
OCT-2021	6	1	0	1	0	2	490
NOV-2021	15	3	2	2	2	3	260
DEC-2021	6	1	1	1	3	0	350
JAN-2022	7	1	0	1	1	3	490
FEB-2022	10	0	0	0	1	5	555

#### **Definitions:**

**First Starts** defined as starting ARV treatment in the specified month for the first time (ARV naive) **Baseline CD4** is defined as most recent CD4 test before ARV start









## 2.12 DTP Participants with PVL Measurement within previous five years, and never on ART

MON-YYYY	# of Participants with PVL test	# of Partcipants with PVL test, and never on ART	
JAN-2021	12390	3840	
FEB-2021	12383	3835	
MAR-2021	12381	3824	
APR-2021	12370	3811	
MAY-2021	12365	3799	
JUN-2021	12366	3793	
JUL-2021	12387	3812	
AUG-2021	12381	3818	
SEP-2021	12350	3786	
OCT-2021	12337	3778	
NOV-2021	12340	3769	
DEC-2021	12321	3764	
JAN-2022	12307	3763	
FEB-2022	12331	3778	

#### **Definitions:**

Patients with PVL test are defined as having at leat one PVL test within previous five years, and not reported deceased/moved Never on ART are subset of patients with PVL test, and not being treated with ARVs on or before specified month



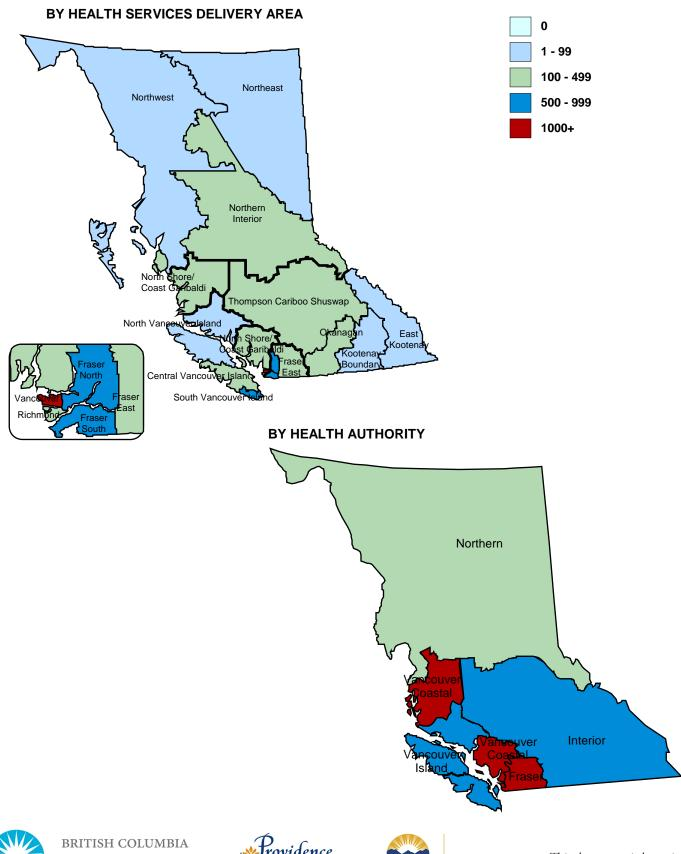
BRITISH COLUMBIA CENTRE for EXCELLENCE in HIV/AIDS







**3.1 Distribution of HIV/AIDS Drug Treatment Program Active Participants N = 7393** Feb-2022



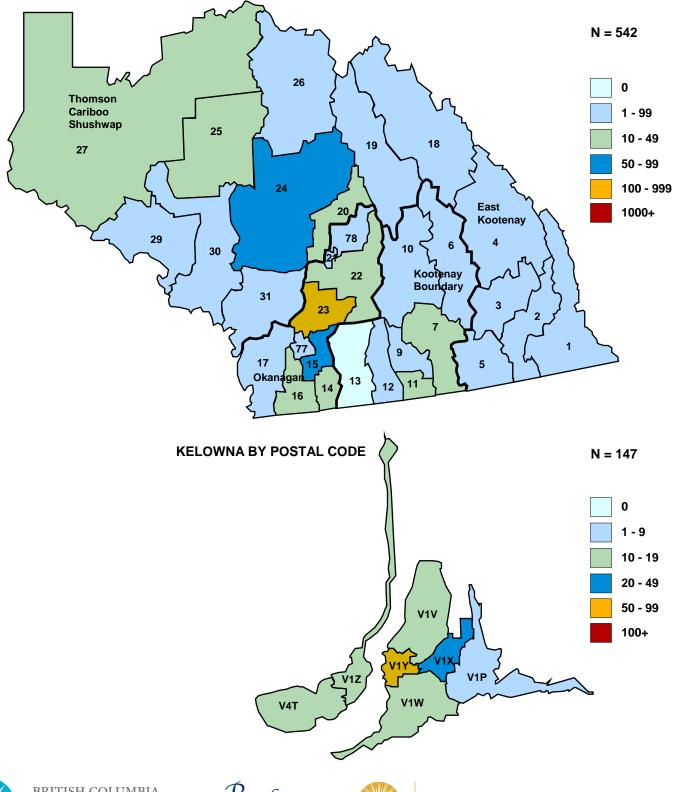
BRITISH COLUMBIA CENTRE for EXCELLENCE in HIV/AIDS



BRITISH COLUMBIA Health

3.2 Distribution of HIV/AIDS Drug Treatment Program Active Participant Feb-2022

### INTERIOR HEALTH AUTHORITY BY HEALTH SERVICES DELIVERY AREA/LOCAL HEALTH AREA

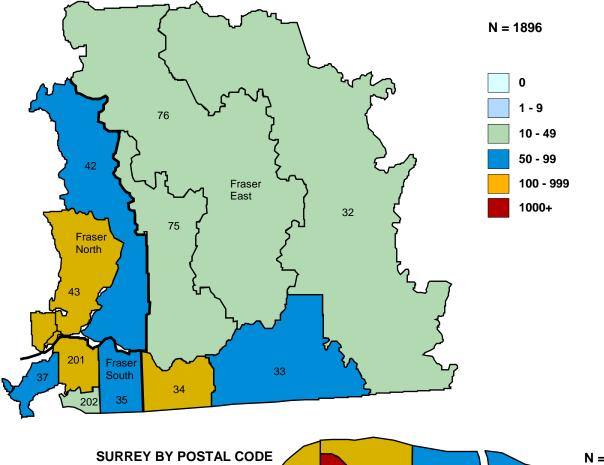


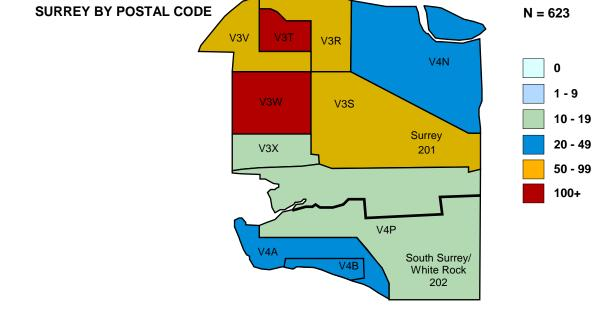
BRITISH COLUMBIA CENTRE for EXCELLENCE in HIV/AIDS





- 3.3 Distribution of HIV/AIDS Drug Treatment Program Active Participant Feb-2022
  - FRASER HEALTH AUTHORITY BY HEALTH SERVICES DELIVERY AREA/LOCAL HEALTH AREA







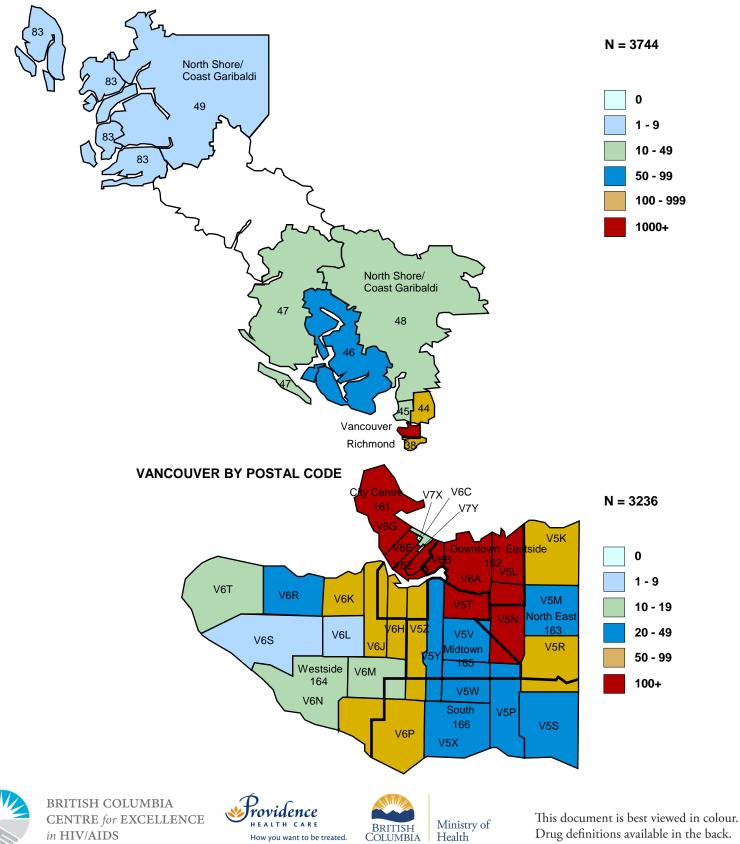
BRITISH COLUMBIA CENTRE for EXCELLENCE in HIV/AIDS





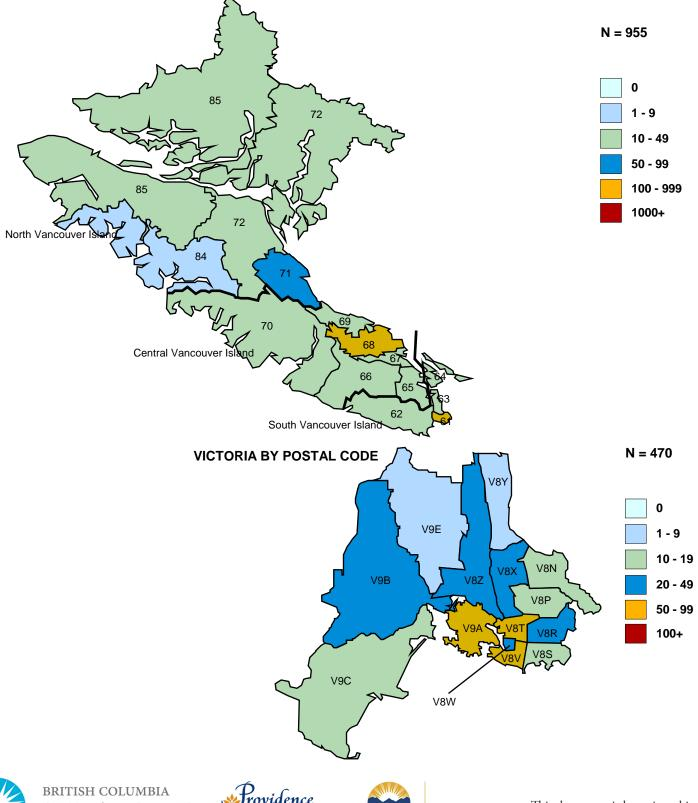
3.4 Distribution of HIV/AIDS Drug Treatment Program Active Participant Feb-2022

### VANCOUVER COASTAL HEALTH AUTHORITY BY HEALTH SERVICES DELIVERY AREA/LOCAL HEALTH AREA



3.5 Distribution of HIV/AIDS Drug Treatment Program Active Participant Feb-2022

VANCOUVER ISLAND HEALTH AUTHORITY BY HEALTH SERVICES DELIVERY AREA/LOCAL HEALTH AREA



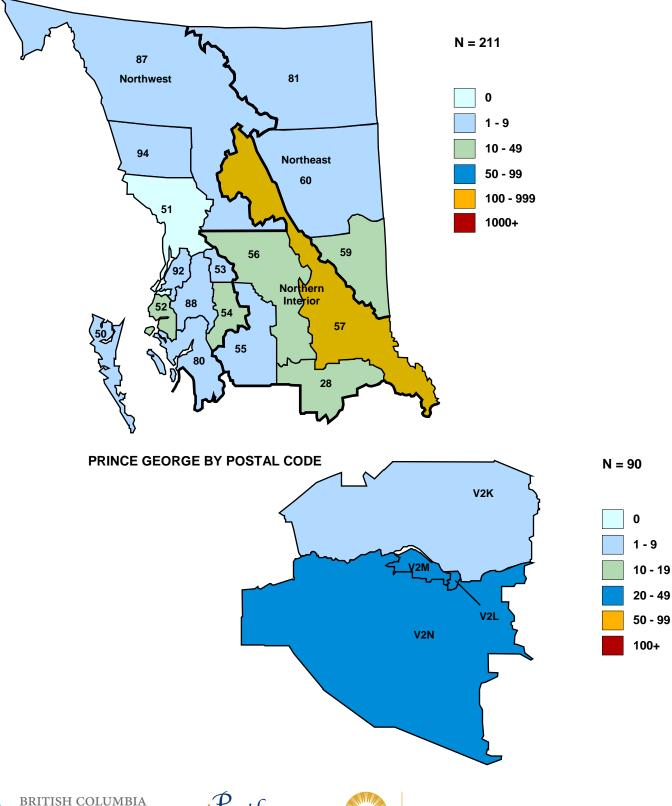
BRITISH COLUMBIA CENTRE for EXCELLENCE in HIV/AIDS





HIV/AIDS Drug Treatment Program Monthly Report

3.6 Distribution of HIV/AIDS Drug Treatment Program Active Participant Feb-2022



### NORTHERN HEALTH AUTHORITY BY HEALTH SERVICES DELIVERY AREA/LOCAL HEALTH AREA

BRITISH COLUMBIA CENTRE for EXCELLENCE in HIV/AIDS





## 4.1 Distribution of Participants in BC-CfE Registries by Age and Sex at Birth INTERIOR Health Authority

HSDA	Age Group	Alive	Ever treated with ARVs	Currently treated with ARVs
EAST	20-34	8	8	5
KOOTENAY	35-49	11	11	7
	50+	26	41	17
	Total HSDA:	45	60	29
KOOTENAY	0-19	*	*	*
BOUNDARY	35-49	*	*	*
EAST KOOTENAY Total COOTENAY BOUNDARY Total DKANAGAN Total Total Total Total Total Total Total Total Chompson/CARIBOO/ SHUSWAP Total Total Total Sex at Birth Female	50+	*	*	*
	Total HSDA:	73	100	55
OKANAGAN	0-19	*	*	*
	20-34	*	*	*
	35-49	*	*	*
	50+	*	*	*
	Total HSDA:	408	551	304
THOMPSON/CARIBOO/	20-34	21	21	13
THOMPSON/CARIBOO/ SHUSWAP	35-49	66	71	47
	50+	121	194	94
	Total HSDA:	208	286	154
Total HA:		734	997	542
			Ever	Currently
	Age Group	Alive	treated with ARVs	treated with ARVs
	0-19	*	*	*
	20-34	*	*	*
	35-49	*	*	*
	50+	*	*	*
Total HA:		734	997	542
			Ever	Currently
Sex at Birth		Alive	treated with ARVs	treated with ARVs
Female		147	201	108
Male		587	796	434
Currently treated with AR	Vs	# of patients	Med Age	Med CD4 Med PVL
Total HA:		542	56	630 35

\* Patient numbers > 0 and < 5 are suppressed for privacy purposes.

#### **Definitions:**

Currently treated with ARVs defined as being on ARV therapy in the specified month Med CD4 and PVL tests defined as most recent tests (as of specified month)



BRITISH COLUMBIA CENTRE for EXCELLENCE in HIV/AIDS





## 4.2 Distribution of Participants in BC-CfE Registries by Treatment Duration INTERIOR Health Authority

	Treatment		Currently
HSDA	Duration	Alive	treated with ARVs
EAST	10 years or more	22	12
KOOTENAY	5 years or more	12	8
	<5 years	11	9
	Total HSDA:	45	29
KOOTENAY	10 years or more	47	33
BOUNDARY	5 years or more	14	10
	<5 years         12         12           Total HSDA:         73         55           10 years or more         269         198           5 years or more         87         65           <5 years	12	
	Total HSDA:	73	55
OKANAGAN	10 years or more	269	198
KANAGAN	5 years or more	87	65
	<5 years	52	41
	Total HSDA:	408	304
THOMPSON/CARIBOO/	10 years or more	131	98
SHUSWAP	5 years or more	45	34
	<5 years	32	22
	Total HSDA:	208	154
Total HA:		734	542
	Treatment		Currently
	Duration	Alive	treated with ARVs
	10 years or more	469	341
	5 years or more	158	117
	<5 years	107	84
Total HA:		734	542

\* Patient numbers > 0 and < 5 are suppressed for privacy purposes.

**Definitions:** 

**Currently treated with ARVs** defined as being on ARV therapy in the specified month **Treatment Duration** defined as number of years since ARV initiation



BRITISH COLUMBIA CENTRE for EXCELLENCE in HIV/AIDS







## 4.3 Distribution of ARV Prescribers in BC-CfE Registries INTERIOR Health Authority

HSDA of Prescriber Residency	# of Prescribers ever prescribed ARVs	# of Patients ever treated by Prescribers	# of Prescribers currently prescribing ARVs	# of Patients currently treated by Prescribers
EAST KOOTENAY	51	70	13	27
KOOTENAY BOUNDARY	77	134	26	55
OKANAGAN	231	981	50	296
THOMPSON/CARIBOO/SHUSWAF	P 144	541	34	136
Total:	503	1726	123	514

	# of Patients	
HSDA of	seeking Prescriber's care	
Patient Residency	out of HA	
EAST KOOTENAY	*	
KOOTENAY BOUNDARY	*	
OKANAGAN	*	
THOMPSON/CARIBOO/SHU	SWAP *	
Total:	110	

\* Patient numbers > 0 and < 5 are suppressed for privacy purposes.

#### **Definitions:**

Currently prescribing/treated defined as prescribing/being treated in the previous 6 months # of Patients seeking Prescriber out of HA is defined as patients residing in specified HSDA, but their follow-up prescriber(s) reside in another HA



BRITISH COLUMBIA CENTRE for EXCELLENCE in HIV/AIDS





## 4.4 Distribution of Participants in BC-CfE Registries by Age and Sex at Birth FRASER Health Authority

HSDA	Ago Croup	Alive	Ever treated with ARVs	Currently treated with ARVs	
FRASER EAST	Age Group 0-19	-	7		
FRASER EAST	20-34	7 33	35	25	
	35-49				
		97	103	62	
	50+	245	340	179	
	Total HSDA:	382	485	273	
FRASER NORTH	20-34	119	119	78	
	35-49	346	372	255	
	50+	627	990	485	
	Total HSDA:	1092	1481	818	
FRASER SOUTH	0-19	5	5	5	
	20-34	110	112	76	
	35-49	302	335	237	
	50+	604	903	487	
	Total HSDA:	1021	1355	805	
Total HA:		2495	3321	1896	
			Ever	Currently	
	Age Group	Alive	treated with ARVs	treated with ARVs	
	0-19	12	12	12	
	20-34	262	266	179	
	35-49	745	810	554	
	50+	1476	2233	1151	
Total HA:		2495	3321	1896	
			Ever	Currently	
Sex at Birth		Alive	treated with ARVs	treated with ARVs	
Female		606	775	444	
Male		1889	2546	1452	
Currently treated with AR	Vs	# of patients	Med Age	Med CD4 Med P	
Total HA:		1896	53	650 3	5

\* Patient numbers > 0 and < 5 are suppressed for privacy purposes.

**Definitions:** 

Currently treated with ARVs defined as being on ARV therapy in the specified month Med CD4 and PVL tests defined as most recent tests (as of specified month)



BRITISH COLUMBIA CENTRE for EXCELLENCE in HIV/AIDS







## 4.5 Distribution of Participants in BC-CfE Registries by Treatment Duration FRASER Health Authority

	Treatment		Currently
HSDA	Duration	Alive	treated with ARVs
FRASER EAST	10 years or more	240	174
	5 years or more	77	49
	<5 years	65	50
	Total HSDA:	382	273
FRASER NORTH	10 years or more	675	489
	5 years or more	237	182
	<5 years	180	147
	Total HSDA:	1092	818
FRASER SOUTH	10 years or more	624	485
	5 years or more	233	179
	<5 years	164	141
	Total HSDA:	1021	805
Total HA:	1	2495	1896
	Treatment		Currently
	Duration	Alive	treated with ARVs
	10 years or more	1539	1148
	5 years or more	547	410
	<5 years	409	338
Total HA:		2495	1896

### \* Patient numbers > 0 and < 5 are suppressed for privacy purposes.

**Definitions:** 

**Currently treated with ARVs** defined as being on ARV therapy in the specified month **Treatment Duration** defined as number of years since ARV initiation









### 4.6 Distribution of ARV Prescribers in BC-CfE Registries FRASER Health Authority

HSDA of Prescriber Residency	# of Prescribers ever prescribed ARVs	# of Patients ever treated by Prescribers	# of Prescribers currently prescribing ARVs	# of Patients currently treated by Prescribers
FRASER EAST	142	518	31	58
FRASER NORTH	257	1587	46	222
FRASER SOUTH	226	1735	52	483
Total:	625	3840	129	763

HSDA of Patient Residency	# of Patients seeking Prescriber's care out of HA	
FRASER EAST	185	
FRASER NORTH	683	
FRASER SOUTH	464	
Total:	1332	

\* Patient numbers > 0 and < 5 are suppressed for privacy purposes.

#### **Definitions:**

Currently prescribing/treated defined as prescribing/being treated in the previous 6 months

# of Patients seeking Prescriber out of HA is defined as patients residing in specified HSDA, but their follow-up prescriber(s) reside in another HA



BRITISH COLUMBIA CENTRE for EXCELLENCE in HIV/AIDS





## 4.7 Distribution of Participants in BC-CfE Registries by Age and Sex at Birth VANCOUVER COASTAL Health Authority

HSDA	Age Group	Alive	Ever treated with ARVs	Currently treated with ARVs	
NORTH SHORE/	0-19	*	*	*	
COAST GARIBALDI	20-34	*	*	*	
	35-49	*	*	*	
	50+	*	*	*	
	Total HSDA:	358	517	291	
RICHMOND	20-34	32	33	17	
	35-49	49	51	40	
	50+	109	161	89	
	Total HSDA:	190	245	146	
VANCOUVER	0-19	11	11	10	
	20-34	431	448	285	
	35-49	1267	1420	892	
	50+	2939	5161	2120	
	Total HSDA:	4648	7040	3307	
Total HA:		5196	7802	3744	
			Ever	Currently	
	Age Group	Alive	treated with ARVs	treated with ARVs	
	0-19	12	12	11	
	20-34	494	512	325	
	35-49	1404	1567	998	
	50+	3286	5711	2410	
Total HA:		5196	7802	3744	
			Ever	Currently	
Sex at Birth		Alive	treated with ARVs	treated with ARVs	
Female		608	958	449	
Male		4586	6842	3295	
Unknown		2	2	0	
Currently treated with AR	Vs	# of patients	Med Age	Med CD4 Med PVI	L
Total HA:		3744	55	650 35	

### \* Patient numbers > 0 and < 5 are suppressed for privacy purposes.

**Definitions:** 

Currently treated with ARVs defined as being on ARV therapy in the specified month Med CD4 and PVL tests defined as most recent tests (as of specified month)



BRITISH COLUMBIA CENTRE for EXCELLENCE in HIV/AIDS







## 4.8 Distribution of Participants in BC-CfE Registries by Treatment Duration VANCOUVER COASTAL Health Authority

	Treatment		Currently
HSDA	Duration	Alive	treated with ARVs
NORTH SHORE/	10 years or more	219	177
COAST GARIBALDI	5 years or more	78	65
	<5 years	61	49
	Total HSDA:	358	291
RICHMOND	10 years or more	116	86
	5 years or more	31	23
	<5 years	43	37
	Total HSDA:	190	146
VANCOUVER	10 years or more	3141	2169
	5 years or more	896	654
	<5 years	611	484
	Total HSDA:	4648	3307
Total HA:	L	5196	3744
	Treatment		Currently
	Duration	Alive	treated with ARVs
	10 years or more	3476	2432
	5 years or more	1005	742
	<5 years	715	570
Total HA:		5196	3744

### \* Patient numbers > 0 and < 5 are suppressed for privacy purposes.

**Definitions:** 

**Currently treated with ARVs** defined as being on ARV therapy in the specified month **Treatment Duration** defined as number of years since ARV initiation









## 4.9 Distribution of ARV Prescribers in BC-CfE Registries VANCOUVER COASTAL Health Authority

HSDA of Prescriber Residency	# of Prescribers ever prescribed ARVs	# of Patients ever treated by Prescribers	# of Prescribers currently prescribing ARVs	# of Patients currently treated by Prescribers
NORTH SHORE/COAST GARIBAL	.DI 185	411	56	81
RICHMOND	44	299	8	92
VANCOUVER	659	11270	212	5353
Total:	888	11980	276	5526

	# of Patients ng Prescriber's care out of HA	
NORTH SHORE/COAST GARIBALDI	*	
RICHMOND	*	
VANCOUVER	*	
Total:	84	

\* Patient numbers > 0 and < 5 are suppressed for privacy purposes.

#### **Definitions:**

**Currently prescribing/treated** defined as prescribing/being treated in the previous 6 months **# of Patients seeking Prescriber out of HA** is defined as patients residing in specified HSDA, but their follow-up prescriber(s) reside in another HA



BRITISH COLUMBIA CENTRE for EXCELLENCE in HIV/AIDS





# 4.10 Distribution of Participants in BC-CfE Registries by Age and Sex at Birth VANCOUVER ISLAND Health Authority

			Ever	Currently	
HSDA	Age Group	Alive	treated with ARVs	treated with ARVs	
CENTRAL	0-19	*	*	*	
VANCOUVER	20-34	*	*	*	
ISLAND	35-49	*	*	*	
	50+	*	*	*	
	Total HSDA:	345	502	270	
NORTH	0-19	*	*	*	
VANCOUVER	20-34	*	*	*	
ISLAND	35-49	*	*	*	
	50+	*	*	*	
	Total HSDA:	122	170	95	
SOUTH	0-19	*	*	*	
VANCOUVER	20-34	*	*	*	
ISLAND	35-49	*	*	*	
	50+	*	*	*	
	Total HSDA:	773	1109	590	
Total HA:		1240	1781	955	
			Ever	Currently	
	Age Group	Alive	treated with ARVs	treated with ARVs	
	0-19	6	6	5	
	20-34	114	124	77	
	35-49	287	331	220	
	50+	833	1320	653	
Total HA:		1240	1781	955	
			Ever	Currently	
Sex at Birth		Alive	treated with ARVs	treated with ARVs	
Female		214	311	163	
Male		1026	1470	792	
Currently treated with	n ARVs	# of patients	Med Age	Med CD4 Med P	VL
Total HA:		955	56	590 3	

### \* Patient numbers > 0 and < 5 are suppressed for privacy purposes.

**Definitions:** 

Currently treated with ARVs defined as being on ARV therapy in the specified month Med CD4 and PVL tests defined as most recent tests (as of specified month)



BRITISH COLUMBIA CENTRE for EXCELLENCE in HIV/AIDS





## 4.11 Distribution of Participants in BC-CfE Registries by Treatment Duration VANCOUVER ISLAND Health Authority

	Treatment		Currently
HSDA	Duration	Alive	treated with ARVs
CENTRAL	10 years or more	210	167
VANCOUVER ISLAND	5 years or more	79	60
	<5 years	56	43
	Total HSDA:	345	270
NORTH	10 years or more	83	65
VANCOUVER	5 years or more	27	18
ISLAND	<5 years	12	12
	Total HSDA:	122	95
SOUTH	10 years or more	466	334
VANCOUVER	5 years or more	159	129
ISLAND	<5 years	148	127
	Total HSDA:	773	590
Total HA:	L	1240	955
	Treatment		Currently
	Duration	Alive	treated with ARVs
	10 years or more	759	566
	5 years or more	265	207
	<5 years	216	182
Total HA:		1240	955

### \* Patient numbers > 0 and < 5 are suppressed for privacy purposes.

**Definitions:** 

**Currently treated with ARVs** defined as being on ARV therapy in the specified month **Treatment Duration** defined as number of years since ARV initiation









## 4.12 Distribution of ARV Prescribers in BC-CfE Registries VANCOUVER ISLAND Health Authority

HSDA of Prescriber Residency	# of Prescribers ever prescribed ARVs	# of Patients ever treated by Prescribers	# of Prescribers currently prescribing ARVs	# of Patients currently treated by Prescribers
CENTRAL VANCOUVER ISLAND	202	908	74	192
NORTH VANCOUVER ISLAND	154	275	40	69
SOUTH VANCOUVER ISLAND	220	1885	41	574
Total:	576	3068	155	835

HSDA of	# of Patients seeking Prescriber's care	
Patient Residency	out of HA	
CENTRAL VANCOUVER ISL	AND 61	
NORTH VANCOUVER ISLAN	ID 42	
SOUTH VANCOUVER ISLAN	D 124	
Total:	227	

\* Patient numbers > 0 and < 5 are suppressed for privacy purposes.

#### **Definitions:**

Currently prescribing/treated defined as prescribing/being treated in the previous 6 months

# of Patients seeking Prescriber out of HA is defined as patients residing in specified HSDA, but their follow-up prescriber(s) reside in another HA



BRITISH COLUMBIA CENTRE for EXCELLENCE in HIV/AIDS





## 4.13 Distribution of Participants in BC-CfE Registries by Age and Sex at Birth NORTHERN Health Authority

HSDA NORTH EAST	Age Group 20-34	Alive	Ever treated with ARVs	Currently treated with ARVs	
NORTH EAST		· ·			
		*	*	0	
	35-49	*	*	9	
	50+	*	*	13	
	Total HSDA:	46	57	22	
NORTH WEST	20-34	*	6	0	
	35-49	*	40	20	
	50+	*	73	34	
	Total HSDA:	72	119	54	
Γ	0-19	6	6	*	
NORTHERN INTERIOR			00	*	
	20-34	21	23		
		21 54	23 69	*	
	20-34			*	
NORTHERN INTERIOR	20-34 35-49	54	69		
NORTHERN INTERIOR	20-34 35-49 50+	54 112	69 186	*	
NORTHERN INTERIOR	20-34 35-49 50+	54 112 <b>193</b>	69 186 <b>284</b>	* 135	
NORTHERN INTERIOR	20-34 35-49 50+	54 112 <b>193</b>	69 186 <b>284</b> <b>460</b>	* 135 211	
NORTHERN INTERIOR	20-34 35-49 50+ <b>Total HSDA:</b>	54 112 <b>193</b> <b>311</b>	69 186 <b>284</b> <b>460</b> Ever	* 135 211 Currently	
NORTHERN INTERIOR	20-34 35-49 50+ <b>Total HSDA:</b>	54 112 193 311 Alive	69 186 <b>284</b> <b>460</b> Ever treated with ARVs	* 135 211 Currently treated with ARVs	
NORTHERN INTERIOR	20-34 35-49 50+ <b>Total HSDA:</b> Age Group 0-19	54 112 <b>193</b> <b>311</b> Alive 6	69 186 <b>284</b> <b>460</b> Ever treated with ARVs 6	* 135 211 Currently treated with ARVs *	
NORTHERN INTERIOR	20-34 35-49 50+ <b>Total HSDA:</b> Age Group 0-19 20-34	54 112 <b>193</b> <b>311</b> Alive 6 29	69 186 <b>284</b> <b>460</b> Ever treated with ARVs 6 33	* 135 211 Currently treated with ARVs * *	
NORTHERN INTERIOR	20-34 35-49 50+ <b>Total HSDA:</b> Age Group 0-19 20-34 35-49	54 112 <b>193</b> <b>311</b> Alive 6 29 97	69 186 <b>284</b> <b>460</b> Ever treated with ARVs 6 33 130	* 135 211 Currently treated with ARVs  * * *	
NORTHERN INTERIOR	20-34 35-49 50+ <b>Total HSDA:</b> Age Group 0-19 20-34 35-49	54 112 <b>193</b> <b>311</b> Alive 6 29 97 179	69 186 <b>284</b> <b>460</b> Ever treated with ARVs 6 33 130 291	* 135 211 Currently treated with ARVs  * * * * 211 211	
NORTHERN INTERIOR Total HA: Total HA:	20-34 35-49 50+ <b>Total HSDA:</b> Age Group 0-19 20-34 35-49	54 112 <b>193</b> <b>311</b> Alive 6 29 97 179	69 186 <b>284</b> <b>460</b> Ever treated with ARVs 6 33 130 291 <b>460</b>	* 135 211 Currently treated with ARVs  * * * * * *	
NORTHERN INTERIOR Total HA: Total HA:	20-34 35-49 50+ <b>Total HSDA:</b> Age Group 0-19 20-34 35-49	54 112 193 311 Alive 6 29 97 179 311	69 186 <b>284</b> <b>460</b> Ever treated with ARVs 6 33 130 291 <b>460</b> Ever	* 135 211 Currently treated with ARVs  * * * * 211 211 Currently	
NORTHERN INTERIOR Total HA: Sex at Birth	20-34 35-49 50+ <b>Total HSDA:</b> Age Group 0-19 20-34 35-49	54 112 <b>193</b> <b>311</b> Alive 6 29 97 179 <b>311</b> Alive	69 186 284 460 Ever treated with ARVs 6 33 130 291 460 Ever treated with ARVs	* 135 211 Currently treated with ARVs  * * * 211 Currently Currently treated with ARVs	
NORTHERN INTERIOR Total HA: Sex at Birth Female	20-34 35-49 50+ <b>Total HSDA:</b> Age Group 0-19 20-34 35-49 50+	54 112 <b>193</b> <b>311</b> Alive 6 29 97 179 <b>311</b> Alive 117	69 186 <b>284</b> <b>460</b> Ever treated with ARVs 6 33 130 291 460 Ever treated with ARVs 173	* 135 211 Currently treated with ARVs  * * * 211 Currently Currently treated with ARVs 79	
	Total HSDA:           20-34           35-49           50+           Total HSDA:	* * <b>72</b> 6	6 40 73 <b>119</b> 6	22 0 20 34 54 *	

### \* Patient numbers > 0 and < 5 are suppressed for privacy purposes.

**Definitions:** 

Currently treated with ARVs defined as being on ARV therapy in the specified month Med CD4 and PVL tests defined as most recent tests (as of specified month)









## 4.14 Distribution of Participants in BC-CfE Registries by Treatment Duration NORTHERN Health Authority

	Treatment		Currently
HSDA	Duration	Alive	treated with ARVs
NORTH EAST	10 years or more	29	*
	5 years or more	6	*
	<5 years	11	*
	Total HSDA:	46	22
NORTH WEST	10 years or more	47	35
	5 years or more	14	11
	<5 years	11	8
	Total HSDA:	72	54
NORTHERN INTERIOR	10 years or more	99	75
	5 years or more	59	39
	<5 years	35	21
	Total HSDA:	193	135
Total HA:		311	211
	Treatment		Currently
	Duration	Alive	treated with ARVs
	10 years or more	175	124
	5 years or more	79	52
	<5 years	57	35
Total HA:		311	211

### \* Patient numbers > 0 and < 5 are suppressed for privacy purposes.

**Definitions:** 

**Currently treated with ARVs** defined as being on ARV therapy in the specified month **Treatment Duration** defined as number of years since ARV initiation









## 4.15 Distribution of ARV Prescribers in BC-CfE Registries NORTHERN Health Authority

HSDA of Prescriber Residency	# of Prescribers ever prescribed ARVs	# of Patients ever treated by Prescribers	# of Prescribers currently prescribing ARVs	# of Patients currently treated by Prescribers
NORTH EAST	39	61	3	*
NORTH WEST	83	168	19	*
NORTHERN INTERIOR	118	487	19	*
Total:	240	716	41	229

HSDA of Patient Residency	# of Patients seeking Prescriber's care out of HA	
NORTH EAST	6	
NORTH WEST	22	
NORTHERN INTERIOR	12	
Total:	40	

\* Patient numbers > 0 and < 5 are suppressed for privacy purposes.

#### **Definitions:**

Currently prescribing/treated defined as prescribing/being treated in the previous 6 months

# of Patients seeking Prescriber out of HA is defined as patients residing in specified HSDA, but their follow-up prescriber(s) reside in another HA



BRITISH COLUMBIA CENTRE for EXCELLENCE in HIV/AIDS





			Ever	Currently
HA	HSDA	Alive	treated with ARVs	treated with ARVs
INTERIOR	EAST KOOTENAY	5	11	*
	KOOTENAY BOUNDARY	6	9	*
	OKANAGAN	27	45	*
	THOMPSON/CARIBOO/SHUSWAP	26	50	*
	Total HA:	64	115	46
FRASER	FRASER EAST	33	46	23
	FRASER NORTH	55	94	42
	FRASER SOUTH	84	119	62
	Total HA:	172	259	127
VANCOUVER	NORTH SHORE/COAST GARIBALDI	30	53	27
COASTAL	RICHMOND	7	12	5
	VANCOUVER	467	896	375
	Total HA:	504	961	407
VANCOUVER	CENTRAL VANCOUVER ISLAND	47	81	36
ISLAND	NORTH VANCOUVER ISLAND	13	25	11
	SOUTH VANCOUVER ISLAND	43	88	34
	Total HA:	103	194	81
NORTHERN	NORTH EAST	11	15	6
	NORTH WEST	32	67	24
	NORTHERN INTERIOR	67	110	50
	Total HA:	110	192	80
Total:		953	1721	741

# 4.16 Distribution of Indigenous Participants in BC-CfE Registries by Health Service Delivery Area and Sex at Birth

Sex at Birth	Alive	Ever treated with ARVs		irrently with ARVs
Male	601	1104		465
Female	352	617		276
Currently treated with ARVs	# of patients	Med Age	Med CD4	Med PVL
Total:	741	53	524	35

\* Patient numbers > 0 and < 5 are suppressed for privacy purposes.

**Definitions:** 

Currently treated with ARVs defined as being on ARV therapy in the specified month Med CD4 and PVL tests defined as most recent tests (as of specified month)



BRITISH COLUMBIA CENTRE for EXCELLENCE in HIV/AIDS





### 5.1 Drug Names and Definitions

Abacavir: a NUCLEOSIDE ANALOG from ViiV Healthcare.

Active: persons in the HIV/AIDS Drug Treatment program that are prescribed one or more drugs in this current month

**Antiretroviral:** a substance that stops or suppresses the activity of a retrovirus, such as HIV. NUCLEOSIDE ANALOGS and PROTEASE INHIBITORS are examples of antiretroviral drugs.

Atazanavir (Reyataz): a PROTEASE INHIBITOR from Bristol-Myers Squibb.

**Atovaquone (Mepron):** a medication used to treat pneumocystis carinii pneumonia and, in some cases, toxoplasmosis.

**Atripla:** the Bristol-Myers Squibb and Gilead trade name for a tablet containing EFAVIRENZ, TENOFOVIR DF and EMTRICITABINE.

**Azithromycin (Zithromax):** an antibiotic used for the prevention of mycobacterium avium complex (MAC) in people with advanced HIV infection.

Bictegravir: an INTEGRASE INHIBITOR from Gilead Sciences.

**Boosted PI:** a PI and a small (400 mg or less, total daily dose) additional dose or RITONAVIR. The addition of RITONAVIR inhibits metabolism of other PIs and improves their exposure. This may allow for decreased dosing frequency or pill burden and may improve adherence and antiretroviral activity.

**CD4 Cell Count:** the most commonly used marker for assessing the state of the immune system. As CD4 cell count declines, the risk of developing opportunistic infections increases. Normal CD4 cell counts are greater than 800 per cubic millimeter of blood.

**Chemokine Receptor Inhibitor:** a type of ENTRY INHIBITOR designed to prevent HIV entry by blocking the binding site of co-receptors, such as CCR5 or CXCR4.

**Clarithromycin (Biaxin):** an antibiotic used for the treatment of mycobacterium avium complex (MAC). It is also used for preventing MAC in those with advanced HIV infection.

**Cobicistat:** a pharmacokinetic enhancer ("booster") given with other antiretrovirals to improve drug exposure. Cobistat has no anti-HIV activity. It is currently available as a component of STRIBILD, GENVOYA and PREZCOBIX.

Combination Therapy: initial combination therapy for HIV contains at least three ANTIRETROVIRALS.

Complera: the Gilead trade name for a tablet containing EMTRICITABINE, RILPIVIRINE and TENOFOVIR DF.

**Darunavir (Prezista):** a PROTEASE INHIBITOR from Janssen that has activity against HIV in treatment-experienced patients.

Deceased: persons enrolled in the HIV/AIDS Drug Treatment program that died in this time period.

Descovy: the Gilead trade name for a tablet containing EMTRICITABINE and TENOFOVIR AF.

Didanosine (Videx): a NUCLEOSIDE ANALOG from Bristol-Myers Squibb.

Dolutegravir (Tivicay): an INTEGRASE INHIBITOR from ViiV Healthcare.









### Monthly Report

Doravirine: a NON-NUCLEOSIDE REVERSE TRANSCRIPTASE INHIBITOR (NNRTI) from Merck.

**Efavirenz (Sustiva, Auro efavirenz):** a NON-NUCLEOSIDE REVERSE TRANSCRIPTASE INHIBITOR (NNRTI) from Bristol-Myers Squibb.

**Elvitegravir:** an INTEGRASE INHIBITOR from Gilead Sciences. It is currently available as a component of STRIBILD.

**Emtricitabine:** a NUCLEOSIDE ANALOG from Gilead Sciences. It its currently available as a component of TRUVADA and other combinations.

**Enfuvirtide (Fuzeon):** a FUSION INHIBITOR from Hoffman-La Roche that targets the gp41 protein on the surface of HIV. It is administered as a subcutaneous injection.

**Entry Inhibitor:** a drug that inhibits the entry of HIV into cells. Entry inhibitors include FUSION INHIBITORS, CHEMOKINE RECEPTOR INHIBITORS, and attachment inhibitors.

**Etravirine (Intelence):** a NON-NUCLEOSIDE REVERSE TRANSCRIPTASE INHIBITOR from Janssen that has activity against HIV in treatment-experienced patients.

First started program: a person prescribed their first regimen ever in the HIV/AIDS drug treatment program.

**Fosamprenavir (Telzir):** a PROTEASE INHIBITOR from ViiV Healthcare. Fosamprenavir is a PRODRUG of AMPRENAVIR.

Fusion Inhibitor: a type of ENTRY INHIBITOR designed to prevent HIV from fusing with and thereby infecting CD4 cells.

**Genvoya:** the Gilead trade name for a tablet containing ELVITEGRAVIR, COBICSTAT, EMTRICITABINE and TENOFOVIR AF.

**Health Authority:** refers to the five (Interior, Fraser, Northern, Vancouver Coastal, Vancouver Island) health authorities created by the BC Ministry of Health.

Inactive: persons no longer dispensed drugs through the HIV/AIDS Drug Treatment program this current month.

**Integrase Inhibitor:** a drug that blocks integrase, a protein that HIV needs to enter cells and produce copies of itself, from working.

Kivexa: the ViiV Healthcare's trade name for a tablet containing both ABACAVIR and LAMIVUDINE.

Lamivudine: a NUCLEOSIDE ANALOG from ViiV Healthcare with activity against HIV and hepatitis B.

**Lopinavir (Kaletra):** a PROTEASE INHIBITOR from Abbott Laboratories. Kaletra is a combination of lopinavir and a low dose of RITONAVIR, a drug that improves blood levels of lopinavir.

**Maraviroc (Celsentri):** a CHEMOKINE RECEPTOR INHIBITOR from ViiV Healthcare that inhibits HIV entry by blocking the binding site of the CCR5 co-receptor.

Median (MED) age: median age of participants in the HIV/AIDS Drug Treatment program in that time period.

MDRT: see MULTIPLE DRUG RESCUE THERAPY

**Moved out of BC:** a person in the HIV/AIDS Drug Treatment program that is no longer in the program, because they moved out of BC in this time period.







**Multiple Drug Rescue Therapy (MDRT or Mega-HAART)**: the use of five or more antiretrovirals to treat HIV, typically some or all of which have been used previously by the individual.

Nelfinavir (Viracept): a PROTEASE INHIBITOR from ViiV Healthcare.

**Net change:** the net increase or decrease in persons enrolled in the HIV/AIDS Drug Treatment Program from the previous time period.

**Nevirapine (Viramune):** a NON-NUCLEOSIDE REVERSE TRANSCRIPTASE INHIBITOR (NNRTI) from Boehringer Ingelheim.

NNRTI: see NON-NUCLEOSIDE REVERSE TRANSCRIPTASE INHIBITOR.

NNRTI / no PI: a combination therapy regimen of four or fewer antiretroviral drugs, including an NNRTI, but no PIs.

**Non-Nucleoside Reverse Transcriptase Inhibitor (NNRTI):** a member of a class of compounds, including DELAVIRDINE, NEVIRAPINE, EFAVIRENZ and ETRAVIRINE that acts to directly combine with and block the action of HIV's reverse transcriptase enzyme.

N(t)RTI: a category of drug encompassing both NUCLEOSIDE ANALOG and NUCLEOTIDE ANALOG

**Nucleoside Analog (Nucleoside Analog Reverse Transcriptase Inhibitor, NRTI):** a type of ANTIVIRAL drug whose structure constitutes a defective version of a natural nucleoside. Nucleoside analogs may take the place of the natural nucleosides, blocking the completion of a viral DNA chain during infection of a new cell by HIV. The HIV enzyme reverse transcriptase is more likely to incorporate nucleoside analogs into the DNA it is constructing than is the DNA polymerase that cells normally use for DNA construction.

**Nucleotide Analog:** ANTIVIRAL compounds that function exactly like NUCLEOSIDE ANALOGS but are preactivated through the addition of a phosphate group during their synthesis. This phosphorylation is supposed to enhance the drug levels and activity achieved within cells.

Odefsey: the Gilead trade name for a tablet containing RILPIVIRINE, EMTRICITABINE and TENOFOVIR AF.

**One or more PI:** a combination therapy regimen of four or fewer antiretroviral drugs, including one unboosted PI or 2 or more PIs with or without a small (400 mg or less, total daily dose) additional dose of RITONAVIR.

**Other:** an antiretroviral regimen in the HIV/AIDS Drug Treatment program other than NNRTI/no PI, boosted PI, 1 or more PIs or MDRT-based regimens (eg. Triple Nucleoside regimens).

**Pentamidine:** an antiprotozoal drug used in aerosol form as a preventative against pneumocystis carinii pneumonia (PCP).

PI: see PROTEASE INHIBITOR.

Prezcobix: the Janssen trade name for a tablet containing DARUNAVIR and COBICISTAT.

Prodrug: a compound that is converted within the body into the active form that has medical effects.

**Protease Inhibitor:** a drug that binds to and blocks HIV protease from working, thus preventing the production of new functional viral particles.

Raltegravir (Isentress): an INTEGRASE INHIBITOR from Merck.

**Restarted/ changed therapy (Tx):** a person in the HIV/AIDS Drug Treatment program that was either CURRENTLY OFF THERAPY and now has been prescribed a new regimen or a person who has changed regimens.



BRITISH COLUMBIA CENTRE for EXCELLENCE in HIV/AIDS







### Monthly Report

**Rifabutin (Mycobutin):** an oral drug used to prevent mycobacterium avium complex (MAC) in people with advanced HIV infection. Rifabutin is also used in combination with other drugs for the treatment of active MAC infections.

Rilpivirine (Edurant): a NON-NUCELOSIDE REVERSE TRANSCRIPTASE INHIBITOR (NNRTI) from Janssen.

**Ritonavir (Norvir):** a PROTEASE INHIBITOR from Abbott. Ritonavir is commonly used to inhibit the liver enzyme metabolism of other protease inhibitors and improve their blood exposure ("booster").

Saquinavir (Invirase): a PROTEASE INHIBITOR from Hoffman-La Roche.

Stavudine (Zerit): a NUCLEOSIDE ANALOG from Bristol-Myers Squibb.

**Stopped all therapies (Tx):** a person in the HIV/AIDS Drug Treatment program that stopped all therapies in this time period and is now CURRENTLY OFF THERAPY.

**Stribild:** the Gilead trade name for a tablet containing ELVITEGRAVIR, COBICISTAT, EMTRICITABINE and TENOFOVIR DF.

**Tenofovir alafenamide (Tenofovir AF, TAF):** a NUCLEOTIDE ANALOG from Gilead Sciences with activity against HIV. It is currently available as a component of DESCOVY and GENVOYA.

**Tenofovir disoproxil fumarate (Viread, Tenofovir DF, TDF):** a NUCLEOTIDE ANALOG from Gilead Sciences with activity against HIV and hepatitis B.

**Tipranavir (Aptivus):** a PROTEASE INHIBITOR from Boehringer Ingelheim that has activity against HIV in treatment-experienced patients.

**Triple Therapy:** the use of three drugs, most often a PROTEASE INHIBITOR or NON-NUCLEOSIDE ANALOG with two NUCLEOSIDE ANALOGS, in the treatment of HIV.

Triumeq: the ViiV Healthcare's trade name for a tablet containing DOLUTEGRAVIR, ABACAVIR and LAMIVUDINE.

Trizivir: the ViiV Healthcare's trade name for a tablet containing ABACAVIR, ZIDOVUDINE and LAMIVUDINE.

Truvada: the Gilead trade name for a tablet containing TENOFOVIR DF and EMTRICITABINE.

Valganciclovir: an antiviral drug used to treat cytomegalovirus (CMV) retinitis.

**Viral Load:** the amount of HIV RNA per unit of blood plasma. An indicator of virus concentration and reproduction rate. HIV viral load is employed as a measure of the success of antiretroviral therapy.

**Zidovudine (Retrovir):** a NUCLEOSIDE ANALOG from ViiV Healthcare. AZT is also approved for preventing maternal-fetal HIV transmission.





